
THE HONG KONG GENERAL CHAMBER OF COMMERCE

83 yr.

1964





Report for 1964

Overseas Edition

CONTENTS

page

Foreword	• •			•••	 2
The Hong Kong General Chamber of Commerce	••	•••	••	••	 3
Hong Kong in 1964:					

	Introduction		•••		• •		• •		8
	Banking and Finance	ce···		••	••	•••		• •	9
	Insurance		• •	••					11
	Building and Land De	velopmen	t.						12
	The Port and Shippin	. g		••.			• •		13
	Dockyards			•••		• •		•••	14
	Airport		• •	••	• •	••			14
	Commercial Statistics					••		x:3	15
	Water Supplies		•••		• •	• •	• •	•••	16
	Electricity · · ·		••	••	•••	••	• •	• •	17
	Industry and Trade		••		• •	•••		• •	18
Exports of selec	cted Hong Kong produ	cts, 1961-	64:	54					
	Textiles (general)					• •			21
	Outerwear							.* .	22
	Plastic Flowers, Foliag	e & Fruit		• •		• •	• •		23
	Plastic Toys & Dolls					• •	• •	•••	23
	Shirts		•••	× *	••	• •	•••		24
	Shoes · · · · ·		• •	• •	•••	• •	•••	•••	25
	Electric Torches	•••	•••	• •	• •	• •	•••	• •	26
	Transistor Radios				•••		• •	• •	27
	Enamelware			••		• •	• •		27
	Imitation Jewellery			• •		•••	• •		28
	Rattan Furniture								28

	r	cattai	I FUI	mure	÷		• •	• •	• •	••	• •	• •	••	28
Imports,	Exports	and	Re-e	xport	s by	Cou	ntries	5, 1	963	& 19	964			29
>>	**	"		**	>>	Con	nmod	ities,	1963	8 &	1964	• •	• •	34
Holidays	List · ·				• •	•••	• •	••	• •	•••	• •	•••	• •	37
Members	List													38

1

THE HONG KONG GENERAL CHAMBER OF COMMERCE

Foreword

I have great pleasure in introducing this year's Overseas Edition of the Chamber's Annual Report, in its new form, to all who take an interest in Hong Kong business affairs.

An Overseas Edition appeared for the first time last year. The present production is specially designed to present the events of 1964 in a style which it is hoped will prove both readable and informative. I hope that any overseas readers who wish to know more about Hong Kong in general, or the Chamber in particular, will ask us to let them have other literature which is available, ana that they will make use of the Chamber's many services.

My colleagues and I join in wishing all readers of the Report success and prosperity in 1965.

SS orlan

S. S. Gordon Chairman

The Chamber represents over 1,100 industrial and commercial firms in the Colony; its purpose is to foster trade and industry. In a normal year's work, the Chamber

- issues thousands of certificates of origin for Hong Kong products, accepted by customs authorities around the world;
- * inspects factory premises and makes spot checks;
- * handles large numbers of trade enquiries from overseas;
- * assists in organising trade promotion abroad;
- helps overseas visitors to make the contacts they require and offers them information and advice;
- investigates any complaints by overseas business houses regarding member firms;
- * mediates, and, where necessary, arbitrates in commercial disputes;
- * circulates an employment register;
- * maintains an evening school in commercial subjects;
- * produces various publications for domestic and overseas use;
- * advises Government on a wide variety of topics, as well as considering in committee many matters affecting the commercial life of Hong Kong, and making representations to the appropriate authorities.

Certificates of Origin

Following the Geneva Customs Formalities Convention of 1923, the Chamber was designated by the Government of the Colony as an issuing authority for Hong Kong Certificates of Origin.

The criteria for determination of origin have been established in accordance with internationally accepted practice, and a Hong Kong Certificate of Origin is issued only when it has been established that the goods are the product of a manufacturing process in the Colony which has changed permanently and substantially the shape, nature, form or utility of the basic materials used in manufacture.

The Rules and Regulations under which the Chamber issues Certificates of Origin conform to the Standard Rules of the Association of British Chambers of Commerce in the United Kingdom, and are designed to render as simple and equitable as possible the procedure and formalities connected with the issue of these Certificates, as well as to secure uniformity of practice as between all issuing authorities.

The Chamber also issues certificates to support re-export shipments. Applicants for these certificates must produce evidence to identify the re-exported goods with the goods previously imported, and support their declaration with:

- (1) A Certificate of Origin of a responsible body in the country of export, and/or
- (2) A certificate by the actual manufacturer or producer of the goods, and/or
- (3) Such other evidence as the Chamber deems to be necessary.

The Chamber's certificates are covered by the "Protection of non-Government Certificates of Origin Ordinance", Chapter 29 of the Laws of Hong Kong.

In 1964, 97,488 certifications of goods and invoices were made, 17.5% more than the previous year. A total of 3,068 applications were returned for amendment or correction and 41 applications were refused.

Trade Enquiries

Trade enquiries from Europe, North America and Australasia are passed, where appropriate, in rotation to a limited number of members who have expressed interest in the commodity and market concerned, and the names, together with other factual information, such as members' bankers, are passed to the enquirers. The selection is now made by means of a punched-card sorting system which has been functioning since November 1964. Enquiries from other sources are published in the Chamber's bi-monthly Bulletin, and thus circulated to members, with the exception of special enquiries which call for a direct reply. A total of 7,680 mailed enquiries were dealt with during the year, as well as nearly two hundred received at the Chamber's stand at the San Francisco Trade Fair (see below).

Registration and Inspection of Factories

At the year's end, details of over seven thousand factories were carried on the Chamber's Register of Factories. The Chamber's staff of Inspectors carried out more than ten thousand inspections and spot checks.

Trade Promotion

In April, Hong Kong mounted its first prestige display in Italy, with an exhibit at the Milan International Samples Fair. The Colony was represented by a pavilion housing a display of Hong Kong products, as well as a commercial information office. Later in the year, the Chamber co-operated with Government, the Federation of Hong Kong Industries, the Hong Kong Tourist Association and the Chinese Manufacturers' Association, in organising a display at the Seventh United States World Trade Fair in San Francisco.

The MS Ceylon, a vessel generously provided by the Swedish East Asia Co. of Gothenburg, in April visited six European ports: Genoa, Antwerp, Rotterdam, Hamburg, Gothenburg and Copenhagen, with a representative selection of Hong Kong products — in the case of the Scandinavian ports, the first ever seen there. The response to this undertaking indicated a high degree of interest in the Colony's products throughout Western Europe.

The exhibitions in Western Europe and the United States were complementary to the work of Mr. K.T. Woo, in New York, and Mr. H.D.M. Barton, M.B.E., in Brussels, who represented the Colony's trade interests in their respective areas under the aegis of the Hong Kong Public Relations Committee.

Visitors

The following delegations and other bodies were among the numerous parties and individuals whom the Chamber helped make welcome to Hong Kong in 1964:

April: An Iraqi Government Trade Mission; a Trade Delegation from Alaska; a Business Survey Tour of the Pcrth (Western Australia) Chamber of Commerce; a Group of Businessmen from Maryland, U.S.A.

May: A Group from Western Australia.

- August: A Mission from International House, New Orleans, on a Far East Tour; the Australian Trade Mission of Queensland Manufacturers.
- September: Delegations from the United Kingdom Cotton Board and from the Paris and other French Chambers of Commerce.

October: The Nagasaki Prefectural Economic Inspection Mission.

November: Trade Missions from New Zealand and Ontario; a French Cotton Textiles Mission.

Complaints

Last year 262 complaints were received, of which 140 concerned member firms and were dealt with by mediation through the Chamber. The others, concerning non-member firms, were passed on to the Hong Kong Tourist Association or to Government's Commerce and Industry Department for action. The Chamber also conducted commercial arbitrations in some cases of dispute, and is officially designated correspondent in matters of this nature to ECAFE (the United Nations Regional Economic Commission on Asia and the Far East).

Publications

Chamber publications at present available include the Annual Report, a general information booklet on Hong Kong, a Facilities Booklet explaining the services provided by the Chamber, and a series of leaflets listing Hong Kong products under various categories. The facilities booklet and leaflets are available in French, German, Spanish and Italian as well as English.

Further Services

The Chamber particularly welcomes requests from overseas businessmen for advice, information and contacts on most matters concerning Hong Kong industry and commerce. Enquiries and correspondence should be addressed to:

THE HONG KONG GENERAL CHAMBER OF COMMERCE

UNION HOUSE

P. O. BOX 852, HONG KONG

Cables: "Chambercom"

Telephone: 237177

GENERAL COMMITTEE, 1964

HON. S.S. GORDON (Chairman) HON. G.R. ROSS (Vice-Chairman) H.J.C. BROWNE, ESQ. HON. SIR SIK-NIN CHAU, C.B.E. HON. J.D. CLAGUE, C.B.E., M.C. S.J. COOKE, ESQ. J. DICKSON LEACH, ESQ. O.B.E. HON. H.C. FUNG M.A.R. HERRIES, ESQ., M.C. L. KADOORIE, ESQ. I.H. KENDALL, ESQ. HON. R.C. LEE, C.B.E, G.M.B. SALMON, ESO. J.A.H. SAUNDERS, ESQ., D.S.O., M.C. P.G. WILLIAMS, ESQ. T.Y. WONG, ESQ.

HONG KONG IN 1964

Introduction


The year 1964 was one of steady progress rather than sensational political or economic developments for the Colony's population of nearly three and threequarter millions. Most of the excitement was provided by Nature, which seemed set on disrupting Hong Kong's daily life with first drought and then typhoons. The United Kingdom Government's imposition of the 15% Import Surcharge towards the year's end also caused considerable concern to manufacturers and exporters, but local trade and industry showed significant expansion despite these setbacks.

Commenting on the Import Surcharge in his Annual Statement, the Chairman of the Chamber, the Hon. S.S. Gordon, said: "Uncertainty as to when the surcharge will finally be lifted is still disrupting forward ordering. The manner of its imposition was particularly regrettable. Any prosperity we may have is a condition of our survival here in Hong Kong, rather than a luxury, and the ability to cushion such severe measures against our trade is strictly limited. Despite the danger of congestion in United Kingdom ports, it is a source of some gratification that the British Government has now seen fit to give two months notice of the first reduction in the surcharge as this will minimise the disruptive effects, and Hong Kong should suffer no disadvantages from her geographical position."

Among other significant developments during the year were the arrival of a new Governor, Sir David Trench, K.C.M.G., M.C., the improvement of water supply systems, plans for increased electricity generation, moves to stabilise banking practices, and the expansion of the Legislative Council, with particular emphasis on increasing the numbers of Unofficial Members. This last measure was summed up by Mr. Gordon as "a sign of the Administration's desire to obtain the views of a broad section of the public."

On another topic, he commented; "With regard to the change of Government in Britain, the assurances given Hong Kong earlier in the year by Mr. Arthur Bottomley, then shadow Commonwealth and Colonial Secretary, during a visit to the Colony, have taken on particular importance for us. Mr. Bottomley, it will be recalled, made it clear that a Labour Government in Britain would take no unilateral constitutional steps which might endanger Hong Kong's security in the future."

He also referred to rising standards of living among the Colony's population, concomitant with improvement in industrial benefits and working conditions, which, he pointed out, "compare very favourably with those anywhere in South East Asia, and some of our biggest manufacturers have insisted on exemplary conditions even by world standards from almost the very beginning of our industrialisa-



8



Garment factory

Assembling transistor radios with aid of lens



tion." Better conditions were growing from within industry itself as well as being imposed by legislation, "and overseas visitors, who may have come here fed on lurid legends of 'sweated labour', find that leading manufacturers are to a greater and greater extent providing benefits for workers, such as subsidised housing and meals, medical care and educational aid. The process has been stimulated and assisted by the construction of more new and up-to-date factory premises. The demands of a social conscience aside, the practical inducement power of such schemes pays dividends in the quality and stability of the work-force."

In this context it is worth noting that wage rates in Hong Kong have risen by some 50% in the last five years.

The Chairman also stressed the usefulness of joint ventures linking local resources with overseas technology, management and marketing experience, and referred to welcome diversification of Hong Kong industry during the year, particularly in the fields of electronics and steel pipes.

The Chairman concluded by saying that the year's performance was "a source of optimism for the future," which was an accurate reflection of the general mood in the Colony at the end of 1964.

Banking and Finance

Banking business in Hong Kong continued to expand vigorously in 1964, while at the end of the year legislation came into force aimed at stabilising activity in this sector.

The timeliness of these measures was emphasised by events early in 1965, when a few local banks got into difficulties resulting from a sudden loss of confidence, particularly among small depositors, and a rush to withdraw savings. Government, the Hongkong and Shanghai Banking Corporation and the Chartered Bank stepped in promptly to check the situation, and the run was brought under control in a few days. Mr. H. J. Tomkins, of the Bank of England, visited the Colony again to review the situation, following the incorporation of earlier proposals of his in the new Banking Ordinance, which took effect in December.

The Ordinance stipulates a minimum capital of HK\$5 million for each bank, which must also show or build up a reserve fund equal to this figure. There are specific limitations on investment in real estate and in the share capital of other companies, and banks must maintain liquidity ratios amounting to 25% of total deposit liabilities. The first Banking Commissioner to be appointed under the Ordinance was Mr. Leonidas Cole, a former senior executive of the Ottoman Bank.

Branch banking kept on expanding during the year: sixty-four new banking premises opened, bringing the Colony's total to 296. Volume of business transacted continued to grow at a brisk rate, concomitant with higher standards of living and resulting partly from improved education in the advantages of banking facilities, as well as because of flight capital due to the worsening situations in some South East Asian countries.

The Total Deposits recorded by the 70 banks reporting at the end of September 1964 amounted to \$6,309 million against a December 1963 total of \$5,425 million. The biggest gain was in Time Deposits which reached an all time high of \$2,778 million with a rise of \$495 million for 9 months. Meanwhile Demand Deposits rose to \$2,105 million from \$1,997 million and Savings Accounts to \$1,425 million from \$1,145 million. Competition for the potential deposits was reflected in the high rates offered by many banks for Time Deposits. This unhealthy financial trend was viewed with some alarm by the majority of the banks and, after months of negotiation and bargaining, agreement was reached between all banks in the Colony on maximum quotations for various types of deposits. This agreement, known as the Interest Rate Agreement, is valid until the end of March 1965, when it will be reviewed.

The values of certain categories of real estate appear to have remained constant in the later months of 1964, but there have been faint indications of a slight dip in this field of investment. Properties affected were, however, only in the luxury grade of domestic premises and in industrial properties in some areas where prices had advanced fast. There is still a very firm demand for medium and low-priced domestic accommodation, and if there is any fall in 1965 it would seem to be most likely in those commercial properties which rely upon the retail trade. The steady increase in rents over the past two or three years has made it increasingly difficult for retail shops to operate, and, as consumers' resistance builds up against the increased cost being passed on to them, where may be a concerted effort on the part of tenants to obtain cheaper premises.

In the field of lower and middle cost housing, 1964 has seen the setting up of the Hong Kong Building and Loan Agency Limited, in which the Government is participating, together with the Commonwealth Development Corporation and four banks in Hong Kong, "to encourage and facilitate the private ownership of residential property including flats by making loans secured by mortgages of residential property of any kind or tenure". The capital of the new Company is initially HK\$2 million, but further finance has been pledged to provide an initial loan fund of \$70 million.

The operations of the Hong Kong and Mongkok (Kowloon side) Clearing Houses continued satisfactorily during 1964 and record figures were again established in both places. The total value of cheques cleared through Hong Kong was \$41,209 million, an increase of \$8,271 million over 1963, while the Mongkok figure was \$666 million to give a Colony total of \$41,875 million against \$34,519 million in 1963.

Insurance

The insurance market in Hong Kong benefitted from the Colony's industrial development and the consequent increase in locally manufactured goods during 1964. The number of insurance companies increased slightly, and active competition continued to have a stimulating effect.

A record number of six typhoons affected the Colony during the year, not only causing direct physical damage, but also leading to congestion and delay. The severest storm struck early in September, causing nineteen vessels to break or drag their moorings, of which three sank and sixteen stranded. For almost a week, neither barges nor lighters were available to move cargo. Typhoons also caused considerable damage to junks, barges and other light vessels.

Intense competition for traditional markets has forced exporters to direct their attention to other areas which are often unattractive from an insurance point of view. Central and South America and West and Central Africa are particularly difficult areas in this respect. There were 121 companies registered with the Insurance Association as maintaining offices or agencies in the Colony transacting marine business during the year.

A number of serious fires occurred in factory premises, and in many instances the outbreak could be attributed to inadequate maintenance of electrical equipment, congestion and low standards of housekeeping. The most disastrous loss resulted in damages of HK\$2.5 million at a flatted factory building on Kowloon side. A fire involving many varieties of goods stored in a dock area godown caused damage in the region of \$2 million. With the end of the Drought in June, and despite steps taken by the Fire Services to overcome the difficulties of restricted water supplies, it was fortunate that fire wastage figures did not reach record proportions. An abnormal number of weather claims were reported and the main damage from this cause was by two typhoons in September. Losses are expected to amount to several million dollars.

In addition to the provision of flats and factories, major hotel projects on both sides of the harbour were completed during the year, with a resultant rise in the volume of fire business transacted. Increasing attention has been paid to fire prevention in industry, and important legislation relative to Dangerous Goods was revised during the year to embrace materials not previously covered, though some modifications to this legislation were made as a result of representations by the Chamber and other bodies. Companies registered with the Hong Kong Fire Insurance Association as transacting this class of business numbered 135 at the year's end.

Motor insurance continues as the main class of business transacted by Accident underwriters. The number of registered vehicles increased by 16.3% over 1964, and the resultant congestion on the Colony's roads produced a noticeable

increase in loss ratios. The lack of adequate garaging facilities compels motorists to park overnight on public highways, where vehicles are more susceptible to accidental and malicious damage. The cost of vehicle repairs continues to rise and cause much concern to insurers generally. Despite these features, insurance premiums are lower than in most other areas with comparable traffic density.

The building industry created the greatest demand for Workmen's Compensation Insurance. Serious hazards are involved, and this industry was also responsible for the largest proportion of accidents. In October new legislation was introduced, extending the application of the Workmen's Compensation Ordinance to embrace an extensive schedule of occupational diseases. Insurers were however quick to react, and policies were likewise extended to include the increased liability of employers, with no revision in premiums.

Building and Land Development

A sharp rise in industrial land prices; a boom in construction projects; tightened Government control over site-development: these were some outstanding features of this field of activity in 1964.

All land in Hong Kong is owned by the Crown and nowadays, except in the New Territories, Crown Leases are granted for 75 years, renewable for a further 75 years at a reassessed Crown rent. In the New Territories they are normally granted for 99 years, less three days, dating from 1st July, 1898. Except in special cases such as low-cost housing projects, schools, clinics, approved charitable purposes and public utilities, leases are sold to the highest bidder at public auctions in accordance with programmes announced in advance. Apart from obvious advantages to local purchasers, overseas investors, on application to Government, can obtain a programme for three months ahead.

Industrial land leases sold by the Crown in the Kwun Tong and San Po Kung areas and elsewhere showed steep price increases early in the year. There was also brisk competition for commercial and high-density residential sites, though demand for luxury flat sites was more subdued. Value of buildings completed in 1964 was up by nearly 50% over 1963 to \$839 million, a rise only partly attributable to higher labour costs. Residential building, as usual, formed the bulk of construction work undertaken.

In September, Government introduced legislation which held up work on over 300 sites. This was the Buildings (Amendment) (No. 2) Ordinance 1964, which is aimed at protecting neighbouring buildings from damage by nearby construction works. The authorities are now empowered to ban piling, excavation or demolition, if they threaten already existing buildings with collapse.

Reclamation of land from the sea continued at Kwun Tong (on Kowloon side's north-eastern harbour frontage, overlooking the airport runway), and at Tsuen Wan (in the south-western New Territories). New land at Kwun Tong will pave the way for industrial construction to provide jobs for people in the estates growing up on the hills behind. The Tsuen Wan development plan was expanded to provide for some 1¹/₂ million people, and will be served by a new coastal road.

In addition to these two areas under construction, outline development plans have been ordered for a new town at Castle Peak and to revise the existing statutory plan for Sha Tin. Development also continued at Aberdeen, where the Board's plan was approved by the Governor in Council early in the year. Studies of the Tsim Sha Tsui area on Kowloon side continued and dumping started in preparation for reclamation at Wan Chai. Development plans for these two areas may one day provide the terminal points of a proposed cross-harbour vehicular tunnel.

The Port and Shipping

The Port of Hong Kong's outstanding speed of dispatch and economy of handling continued during 1964 to attract vessels of new shipping services, but typhoons and storms highlighted some weaknesses in its operation and steps are being taken to remedy these.

Departures were at an average monthly rate of 54 to the United States and 36 to Europe, besides regular services to other important destinations. An attractive feature of Hong Kong, as previously, was its comparative lack of restrictions, enabling large cargoes to be handled in a short period.

However, the shortage of sheltered anchorage space was emphasised by the record number of typhoons during three months in the summer, as well as five other storms and an exceptionally high rainfall. Congestion and delays in shipping caused by the gales were at times so serious that normal harbour facilities and labour available were unable to cope. During a two-week period in September, there were never less than 120 vessels in the harbour, and the figure reached 140 for two days of this period. Although these conditions were caused by exceptionally bad weather which may never recur, Government examined the question of typhoon shelters; short-term proposals are in hand, and the long-term needs are also being put under study.

The Marine Department went ahead with a re-siting scheme to increase the working efficiency of the Western Harbour and provide more moorings. Harbour pollution was tackled by a Scavenging Unit, which was removing some 24 tons of rubbish from the harbour each day.

The British 15% import surcharge had affected shipping only marginally by the year's end. In general, 1964 was a reasonable year for shipowners in the charter market, but at the end of the year there was no sign of any boom in tramp freight rates, mainly because of the continuing rapid expansion in new building of bulk carriers and tankers. In liner trades there were indications of a need for rationalisation of shipping services in certain areas, but the practical problems of achieving this tend to conflict with the variety of merchants' requirements. The activities of the Japanese shipping companies has increased as expected following the re-organisation of liner groups.

Hong Kong now has its own branch of the Institute of Chartered Ship Brokers of London, which held its first meeting in 1963; it is flourishing and has a comprehensive library.

Dockyards

Taikoo Dockyard obtained an order from The China Navigation Company Ltd. for a Single Screw Motor Ship of 450' 00" BP, as well as orders for small craft and barges. New ships completed and delivered to owners during the year included two motor cargo ships for the Union Steam Ship Company of New Zealand Ltd. and 27 small craft for Far East and South Pacific owners. A total of 922 ships representing 5,493,555 gross tons were handled for repairs. Following various of the year's typhoons, salvage work was carried out on nine ships in Colony Waters.

Hongkong & Wnampoa Dock Co. Ltd. built and delivered vessels which included two single-screw motor harbour tugs, a harbour oil bunkering barge, two motor passenger ferries, a floating explosives barge, three pontoons and a catamaran-type refuse collecting barge, which was constructed for the Hong Kong Government. During the year 569 ships with a total tonnage of 2,282,734 were drydocked or slipped, while a further 584 of some 3,681,679 gross tons were repaired at wharves, seawalls and anchorages. Work was carried out on ships of 21 different national flags, as well as for the Royal Navy, the Royal Australian Navy and the U.S. Navy. Repairs were also effected on a large number of tankers employed in "Operation Water", and on the new hydrofoils in service between Hong Kong and Macau. New heavy shipbuilding machines were ordered and partially installed, as well as improved Vacu-Blast equipment and Diesel Air Compressors in the new Hot Galvanising Plant, which is now being used for shotblasting of hulls.

Airport

Kaitak Airport, which accounts for over 80% of tourists, and nearly all businessmen visiting the Colony, saw a steady increase of traffic throughout the year. Developments planned to help cope with this include an extension to the Cargo Terminal Building as well as new Navigational and Distance Measuring Equipment. A projected expansion of the Aircraft Parking Apron will improve accommodation for such aeroplanes as the Super VC-10.

COMMERCIAL STATISTICS

The following statistical tables covering shipping, aircraft and trade figures are provided by courtesy of the Statistics Section of the Hong Kong Government Commerce and Industry Department.

> Shipping (Ocean and River Over 60 tons Net) Entering and Clearing the Port of Hong Kong, 1963 & 1964

minut bet	F	LAC	;				Entered								
							19	63	19	64					
				-	-		No.	Tons	No.	Tons					
British							3,183	7,171,492	5,345	7,469,335					
Foreign .					2		4,773	18, 193, 176	5,158	19,892,330					
Total							7,956	25,364,668	10,503	27,361,665					
		111			-			Cleared	d						
British .							3,169	7,145,558	5,340	7,359,413					
Foreign .							4,729	17,934,446	5,193	20,033,596					
Total						. [7,898	25,080,004	10,533	27,393,009					

COMMERCIAL CARGO TONNAGES

	Disc	charged	Loaded			
	1963	1964	1963	1964		
	D.W. Tons	D.W. Tons	D.W. Tons	D.W. Tons		
Ocean-going Vessels	6,487,095	7,131,333	1,978,675	2,275,194		
River Steamers	15,754	9,983	15,265	11,681		
Junks	1,475,785	1,484,964	214,539	151,900		
Launches	136,934	166,193	14,282	2,000		
Total	8,115,568	8,792,473	2,222,761	2,440,775		

Arrivals and Departures of Aircraft, Passengers & Freight at Kai Tak

										1963	1964
Aircraft: Arrivals						200				8,562	9,357
Departures	:				÷					8,560	9,355
Total:					×				· [17,122	18,712
Passengers:	1	111	-	-	1		-			318,595	390,058
Arrivals	•			•	•		•	•	·	326,732	393,193
Departures Total:		•	•	ċ						645,327	783,251
Freight:	-	-	-	-	-		10				
Imports (ki				32			÷			2,426,372 5,809,679	2,936,482 7,360,732
Exports (kil Total:					•	•	•	•	· -	8,236,051	10,297,214

Water Supplies

Work went ahead during the year on a large-scale water-storage scheme to reach completion in 1969—and the authorities of the People's Republic of China are co-operating with the Hong Kong Government in increasing their water supplies to the Colony. These measures are aimed at preventing a recurrence of the Great Drought, which held Hong Kong in its grip for nearly 12 months in 1963-64.

The Colony's terrain is of little help to the planners in finding reservoir sites. The new Shek Pik Reservoir, built on thinly-populated Lantau Island, required eight miles of twin submarine pipeline, besides miles of underground tunnelling, to feed water into the urban area at a cost of some HK\$250 million. Shek Pik's storage capacity of 5,500 million gallons has increased total water storage by 50%, but this is still inadequate, as it is estimated that consumption rises by over 10% compound per annum.

During the Drought itself, supplies were brought by chartered tankers from the Pearl River. At the peak of "Operation Water," as this costly scheme was known, some 12 tankers were shuttling to and fro. They made a total of 1,370 trips and carried about 4,288 million gallons—nearly a third of the water used during the Drought. In all, the operation cost over \$65 million.

At the same time, under an agreement signed in late 1960, the Chinese authorities were continuing to supply Hong Kong with 5,000 million gallons of water a year through a 48-inch pipeline laid from their reservoir at Shum Chun near the border. During the Drought, arrangements were made to obtain increased supplies from the Chinese, and as a result of the construction of dams and pumping stations to bring water from the East River, Hong Kong is receiving a minimum of 15,000 million gallons of water a year from China.

At present Hong Kong uses more than 100 million gallons of water a day as compared with the figure of 30 million gallons during the drought. To meet this ever-increasing demand, several other schemes are under way.


By far the biggest and most important of these is the Plover Cove water conservation project. Here a vast artificial lake will be made in the north-east of the Colony by sealing off a sea-water inlet and storing 30,000 million gallons of usable water. Plover Cove is expected to increase storage by 200% at a total cost of some \$550 million, and will be the most expensive undertaking ever embarked upon in Hong Kong's history.

The Plover Cove contract was awarded to the French builders of the Mont Blanc Tunnel, Société Française d'Entreprises de Dragages et de Travaux Publics. Dragages will close the 2,750-acre inlet by building a dam a mile and a quarter long, and two subsidiary dams linking the surrounding islands.




Communications


Land reclamation





Building up hillside





Modern consumer goods



Traditional furniture



When the dams are completed, the sea water will be pumped out and the residue diluted by diverting flood water from nearby streams and rivers into the newly formed reservoir. Plover Cove also calls for 20 miles of tunnels, a 900 million gallon balancing reservoir, which is almost complete, a treatment works, said to be among the largest in the world, the damming of three streams, and driving a road tunnel and pipelines a mile long through the Kowloon foothills.

Plover Cove and the East River scheme will eventually be linked by yet another plan, that of drawing water from the flood areas of the River Indus, again in the north of the Colony. To achieve this a novel method is being adopted. Three collapsible dams made of neoprene-coated nylon, which are inflated by combined air and water pressure and so arranged to deflate during periods of excess flows, have been purchased from the United States. It is estimated that some 200 million gallons a day can be drawn from this source under flood conditions, and this idea of utilising river flood-water may be adopted in other parts of the Colony.

Meanwhile, a Water Resources Survey team has been formed to investigate possible natural resources, a study of which is expected to take three years. Its terms of reference also include investigation of a scheme to distil sea water by using waste-heat from a large refuse-incinerator being constructed in Kowloon. It has been estimated that this could give Hong Kong an additional two to three milli^on gallons a day.

At present, some \$110 million of the entire public works annual expenditure of about \$450 million goes towards water conservation projects.

Electricity

The Colony's two electricity suppliers went ahead with plans to meet the ever-increasing demand for power. China Light & Power Co. Ltd., which supplies demand on Kowloon (mainland) side, concluded an agreement with Esso Standard Eastern Inc., involving an Esso investment of at least HK\$220 million, and anticipating a 720 megawatt rise in output as the initial target. Hong Kong Electric Co. Ltd., which operates on the Island itself, is installing 120 MW of generating plant to supplement its present capacity of 225 MW, at a capital cost of \$96 million. This is expected to meet electricity demand on the Island up to 1968, and, beyond that period, the Company plans another generating station with 700-800 MW capacity. Doubling of demand on the Island is calculated to take place during the next five years, again over the following seven years, and once more in the decade after that.

The figures for the year's trading are as follows:

	1963	1964	H.K.\$ Millions					
	Value	Value	Value Change	% Change				
Imports	7,411.94	8,550.56	+ 1,138.62					
Exports	3,831.03	4,427.62	+ 596.59	+ 15.4				
Re-exports	1,160,20	1,355.95		+ 15.6				
Total Trade	12,403.17		+ 195.75	+ 16.9				
Total Exports		14,334.13	+ 1,930.96	+ 15.6				
Balance of Trade	4,991.23	5,783.57	+ 792.34	+ 15.9				
(Unfavourable)	2,420.71	2,766.99	+ 346.28	, 13.9				

The following points should be noted:

The high rate of increase in trading figures is accounted for to a great extent by rising wages and other industrial costs, which boosted the value of imports and exports over and above the real increase in volume of commodities shipped. Further, although 1964 saw a definite improvement in the Colony's prosperity and general economic condition, such improvements are a necessary counter-weight to the acute problems of population and living-space from which Hong Kong suffers.
 The Colony's invisible accessing to the second sec

The Colony's invisible earnings have in the past shown themselves able to cope with an unfavourable balance of trade. High on the list of such earnings is income from tourists, attracted not only by the great beauty and intrinsic interest of Hong Kong, but also by its fame as a world shopping centre deriving from Free Port status. In 1964 there were 364,065 visitors to the Colony, not counting overseas Chimese and travellers arriving from China.

The backbone of the economy, the textile industry, continued to expand during the year, and to account for just over half of total exports, despite the extensive restrictions imposed upon it by some major importing nations. Garments in particular had a buoyant year, receiving powerful impetus from cotton trousers, slacks, jeans and shorts, as well as from knitted woollens, such as pullovers, cardigans, etc. In the cotton spinning industry, the total measure of expansion was about 90,000 spindles, involving a rise in production of cotton yarn of some 8% over the previous year. There was an increasing demand for coarse counts, but demand for fine counts fell, owing to the shortage of skilled labour in the weaving and garment industries, as well as to the knitting industry's failure to sustain the boom conditions of 1963. An important feature of the year was the growing production of synthetic fabrics, in keeping with the world trend.

Plastic flowers, fruit and foliage — principally flowers — were the second largest export earner in 1964 after clothing, the bulk of shipments going to the United States. However, there were signs towards the end of the year that some producers were feeling adverse effects of excessive production. Plastic toys and dolls were close behind as third best export earner. Present emphasis in this industry is on improvement of quality, as inanufacturers expect growing price wars soon with other South East Asian producers, such as Taiwan and Malaysia. A very successful recent line has been toy racing cars, powered by various types of motor. The plastics industry was involved in controversy with Government over classification of stored plastic materials as potential fire risks.

The spectacularly successful transistor radio industry expanded still further in 1964, having built up in eight years to a stage where it employs some 3,000 technical workers spread over thirty or more factories. Main export markets are the United States and Britain. Components are also being produced in increasing quantities, as well as other electronic items, and overseas capital and management are particularly common in this industry. However, price shaving in small transistor radios seems to be approaching its economic limits, and future growth may lie in more sophisticated products.

Other significant export earners include such longer-established items as imitation jewellery, rattan articles and enamelware. This last has shown a downward trend in recent years: a main reason for the falling-off of enamelware exports is the establishment of factories — often Hong Kong owned — in under-developed nations, particularly Africa, which has deprived the local industry of some of its semi-skilled labour, whilst at the same time cutting into export demand.

The electric torch industry — which includes a plant with the largest capacity in the world — improved its performance over the year before, but failed to equal the peak attained in 1961; intense U.S. competition helps account for this. Sugar had a difficult year, as world prices plunged below the cost of production. Footwear contributed greatly to the general advance of exports, particularly plastics, which more than doubled, though rubber-soled canvas shoes are still the biggest earner.

Steel-rollers suffered from a shortage of ships for breaking: a total of 25 vessels were broken up during the year. This was a continuing effect of rumours in late 1963 that Soviet bloc countries were planning big grain imports from the non-communist world. To compensate for the shortage of ships, rolling materials were imported from Britain and Australia, which helps account for the year's rise in iron and steel imports. The increase is also attributed to purchases from

abroad by the building industry, whose needs Hong Kong rollers were unable fully to supply. In non-ferrous metals, Hong Kong firms were able to do a brisk trade, particularly in brass scrap purchased locally or in South East Asia and sold in Japan.


A new steel pipes plant was opened on the small rural island of Peng. Chau. This plant is turning out pipes in diameters ranging from half an inch to five feet, to be used for water, gas and oil, as well as for piling casings. Rigid P.V.C. pipes are also being produced for use in plumbing systems.

Trade in China products through Hong Kong is only a fraction of what it used to be in the days when the Colony founded its development on its status as an entrepot centre between the interior and the Western world. However the year was notable for developments in the Chinese attitude towards this trade: there was closer attention to world market conditions, greater selectivity about products exported, and a general improvement in variety and quality. The price of hogcasings was drastically reduced during the year, enabling China to capture a large area of the market from American and Danish suppliers; there was also a lively demand for other animal by-products, particularly hair and wool. Metals, especially antimony and tungsten, benefitted from rising world demand ,and the variety of chemical exports was improved. An unusual feature was the growing production of tropical products for export — such as coffee beans — on Hainan Island and in Yunnan province.

Further analysis of exports of Hong Kong products and other aspects of the year's trading is presented statistically in the tables which follow, with comparative figures for previous years.




Water conservation: Plover Cove (above), where villages of Siu Kau and Tai Kau will be flooded to provide reservoir. Below: Shek Pik.





Trade promotion: display of Hong Kong products aboard MS Ceylon, with inset Kwun Tong industrial town



PRINCIPAL HONG KONG TEXTILES AND CLOTHING EXPORTS

1961 — 1964

(HK\$ Millions)

	1964	1963	1962	1961
CLOTHING	1,619.7	1,382.9	1,147.4	862.1
Outerwear, other than knitted	513.7	411.9	363.6	277.3
Shorts, jeans, trousers, overalls, pinafores	208.8	219.5	203.7	159.3
Blouses and jumpers, not embroidered	61.6	57.3	47.3	34.7
Children's outer garments	94.1	46.1	29.0	19.2
Suits, jackets, uniforms & overcoats, men's & boys'	34.6	30.4	26.7	23.6
Underwear and nightwear, other than knitted	341.6	316.6	294.2	230.3
Shirts, not knit Outerwear, knitted	247.2 359.2	211.1 268.8	202.9 172.3	159.5 83.3
Jackets, jumpers & sweaters	337.4	259.4	166.3	78.0
Underwear & nightwear knitted	137.8	127.4	107.6	105.8
Cotton underwear	61.3	63.7	52.0	51.5
Shirts, knit	63.6	52.4	46.5	43.8
Gloves and mittens	125.9	108.4	86.7	62.6
Clothing n.e.s.	63.4	58.6	53.7	53.2
Brassieres	46.7	35.9	32.8	27.9
Clothings of impermeable materials	56.8	72.2	49.7	33.3
Stocking and hose	15.5	12.6	12.1	8.8
Headwear	5.8	6.0	7.4	7.5
TEXTILE YARN, FABRICS & MADE-UP ARTICLES	706.7	648.3	590.3	669.0
Cotton piecegoods	463.4	434.1	370.2	431.0
Cotton yarn	85.4	67.8	73.8	108.1
Towels, not embroidered	41.5	39.0	34.5	25.8
Bed linen, table linen & towels embroidered	8.4	8.4	10.8	22.0

EXPORTS OF SELECTED HONGKONG OUTERWEAR

1961 — 1964

1961
867
254
91
94
66
11
12
14
1
16
145
1
2
160

EXPORTS OF SELECTED HONG KONG OUTERWEAR

1961 — 1964

			Value	in HK\$ '(000	Qu	antity i	n '000	dozens
2.	SLACKS, SHORTS, JEANS & TROUS- ERS (NOT KNIT)	1964	1963	1962	1961	1964	1963	1962	1961
	Total :	295,129	201,409	203,748	159,349	6,948	4,579	4,695	3,879
	U. S. A.	127,480	100,852	90,277	73,783	2,808	2,260	2,275	1,709
	U. K.	83,231	55,678	51,844	44,485	1,860	1,286	1,212	1,156
	Сапаda	12,957	10,132	15,804	13,866	273	214	350	298
	W. Germany	25,536	9,513	10,870	6,567	555	174	207	119
	Papua & New Guinea	4,995	3,933	3,233	2,230	144	101	88	62
	Sweden	4,422	2,747	4,501	2,684	96	48	72	55
	Denmark	3,140	1,334	1,678	795	82	29	36	14
	Netherlands	2,346	1,242	1,895	933	59	22	32	23
	Switzerland	1,562	1,228	881	425	28	18	15	7
	Persian Gulf Sheikdoms	4,039	1,163	837	739	132	36	26	19
	Others	25,421	13,587	21,928	12,842	911	391	382	417

EXPORTS OF HONG KONG PLASTIC FLOWERS, FOLIAGE & FRUIT

1961 — 1964

						1.	/01			(HK\$ '	000)
								1964	1963	1962	1961
TOTAL :								270,613	216,110	197,085	171,829
								226,602	174,684	152,512	133,646
								12,121	12,782	12,757	16,677
	•		2					4,701	7,901	5,446	362
ar	•	1.50						10,072	6,714	9,737	6,582
Canada Australia		•						5,908	4,299	7,288	6,497
W. German	•			÷.				2,304	1,585	1,646	844
								2,191	1,451	1,412	1,227
2018-111	•	•						1,065	767	493	669
South Afric Others	а •	:			·			5,649	5,927	5,794	5,325

EXPORTS OF HONG KONG PLASTIC TOYS & DOLLS

1961 — 1964

(HK\$ '000)

							1964	1963	1962	1961
TOTAL :							242,909	170,906	138,399	113,952
U. S. A.				2			99,899	66,657	48,570	39,515
U. K							67,103	50,710	43,045	35,615
Canada							15,053	9,126	6,644	4,837
Australia .					,		10,294	6,629	7,054	4,114
S. Africa		20		<i>.</i>			5,041	4,283	2,525	1,973
Venezuela .							4,807	4,014	3,283	2,151
W. Germany							6,195	3,964	3,690	3,755
Netherlands							5,891	3,320	2,901	2,438
Malaya .							1,502	2,326	3,438	4,169
Sweden .							3,637	1,972	1,825	1,675
Belgium .							2,505	1,524	1,424	1,596
Denmark		1					1,799	1,158	1,302	1,601
Italy .			-				2,797	1,105	747	842
Norway .						, e	1,177	1,011	1,045	1,169
Irish Rep.					5	÷.	1,050	529	413	274
Japan	- 2						1,376	1,057	411	34
Others .							12,783	11,511	10,082	8,194

Others	Spain	Jamaica	Switzerland	Tanganyika	Guinea	Papua and New	Ethiopia	Norway	Africa n.e.s.	Ghana	Sweden	Denmark	Aden	Netherlands	Nigeria	Canada	Pers. Glf. Shkdms.	Kenya	Malaya	W. Germany	U. S. A.	U. K.	Total :				EXPORTS OF HONG KONG SHIRTS (NOT KNITTED)
34,158	1,676	1	2,025	1,459		2,007	854	1,949	113	778	4,377	5,062	3,143	6,199	3,095	9,752	1,115	4,667	15,789	30,599	63,241	55,139	247,197	1964			S OF HO
24,302	270	83	1,070	1,632		1,658	1,817	1,858	1,895	2,049	2,112	3,071	3,553	3,929	4,031	4,981	5,741	8,508	17,810	25,430	44,253	51,007	211,060	1963	Value in	1961	DNG KO
16,948	ω	1,223	1,193	1,848		1,485	1,221	2,756	1,351	888	1,570	3,856	2,327	2,301	4,746	5,415	3,920	6,667	16,194	25,495	54,862	46,628	202,897	1962	Value in HK\$ '000	- 1964	NG SHI
15,145	l	I	606	2,157		1,149	2,018	2,390	410	2,980	1,621	1,997	1,873	1,146	3,160	3,346	2,112	7,031	16,421	24,787	34,848	34,293	159,490	1961	õ	+>	RTS (NO
560	30	I	45	26		48	30	55	2	12	87	93	63	91	53	211	18	73	195	590	1,192	983	4,457	1964	Qua		OT KA
424	4.	1	17	33		36	59	47	34	31	50	60	67	72	71	117	91	150	222	535	892	874	3.887	1963	Quantity in '000 dozens		NTTE
315	12	33	21	44		31	39	76	24	17	36	74	52	47	78	137	72	155	190	491	1,197	900	4,041	1962	oo 000') J
329	1	I	11	49		26	65	65	7	59	40	39	42	24	64	75	45	154	189	445	783	704	3,215	1961	ozens		

EXPORTS OF LEADING HONG KONG SHOES

1961 — 1964

Value in HK\$ '000)

P IN THE REAL PROPERTY AND

Quantity in dozens of pairs

1.	RUBBER-SOLE VAS SHOES	ED	CA	N-	1964	1963	1962	1961	1964	1963	1962	1961
	Total:	•		•	61,511	55,786	61,861	52,848	2,077,637	1,882,504	2,060,009	1,790,547
	U.K			a.	30,097	30,454	23,523	30,884	1,074,644	1,075,873	854,640	1,103,796
	Canada '.				5,795	6,014	8,130	4,278	210,777	227.796	297,079	144,962
	U.S.A	÷.			5,415	4,286	15,469	5,434	151,889	119,529	443,998	149,715
	W. Germany				6,049	3,573	4,120	2,786	232,774	133,413	154,561	100,302
	Netherlands				3,232	3,213	3,264	1,563	102,994	99,502	104,556	65,091
	Sweden		•		4,553	2,675	866	284	136,541	76,854	24,586	8,338
	Belgium .				1,008	768	786	1,286	31,464	23,335	24,482	39,504
	Others				5,362	4,803	5,703	6,333	136,554	126,202	156,107	178,839
2.	PLASTIC FOO	DTV	VE.	٩R								
	Total:				48,162	19,214	12,227	7,814	1,676,955	817,271	450,021	292,232
	U.K			<u>.</u>	28,088	4,646	2,259	746	586,262	100,608	57,694	22,668
	Sudan				675	1,722	1,369	45	41,040	84,901	51,235	1,748
	Sierra Leone				1,905	1,617	1,663	1,552	105,430	81,129	75,845	52,169
	Aden				3,200	1,470	330	39	187,625	84,928	15,908	1,142
	Nigeria				180	1,197	1,531	288	7,511	51,482	60,463	10,671
	Malaya		•		130	1,045	206	30	3,956	43,436	8,035	1,310
	Saudi Arabia				1,322	1,010	186	17	88,395	58,640	9,315	421
	Liberia				1,028	911	377	199	64,060	58,238	18,975	10,340
	Ghana					900	1,061	2,971	-	54,655	42,995	127,518
	Pakistan .				2,536	14	6	9	153,007	581	197	200
	Ethiopia .				1,045	528	5	_	51,447	24,334	182	_
	Others				8,053							

EXPORTS OF HONG KONG ELECTRIC TORCHES

1961 — 1964

	Value in HK\$'000	Quantity in	dozens
	1964 1963 1962	1961 1964 1963	1962 1961
Total:	47,503 46,194 40,980	48,030 3,016,354 2,796,056	2,520,985 2,908,370
U.K	5,070 4,382 2,801	3,763 456,870 456,606	302,110 391,883
Thailand	2,510 2,907 2,799	3,156 93,113 119,866	111,037 137,902
Burma	272 2,186 1,684	1,274 7,981 67,442	39,148 31,556
Malaya	2,060 2,072 2,045	2,668 72,767 76,061	88,132 122,911
Сапада	1,284 1,790 1,691	1,657 60,205 93,735	102,292 93,078
South Africa	1,801 1,750 1,770	1,319 83,932 79,924	73,783 55,650
U.S.A	3,220 1,585 3,487	3,677 262,102 142,252	283,093 309,883
Australia	1,653 1,575 1,124	1,392 90,171 82,908	51,045 65,032
Nigeria	1,190 1,524 1,004	1,734 154,591 175,682	113,273 179,959
Italy	1,433 1,497 1,362	1,420 114,656 119,434	117,554 152,908
Venezuela	2,821 1,450 1,302	2,183 96,482 52,403	65,411 68,039
Pakistan	1,695 1,352 809	1,365 92,307 82,263	48,252 84,904
Ceylon	875 1,301 1,087	1,627 24,497 35,079	29,432 44,770
W. Germany	1,484 1,238 884	630 101,282 89,325	66,461 64,076
Кепуа	989 1,058 813	645 46,679 50,903	39,397 32,363
Netherlands	1,224 889 836	667 90,882 61,380	66,634 64,070
Philippines	904 873 631	501 84,962 71,313	49,647 28,479
Sweden	1,030 850 767	788 89,857 66,287	60,517 62,898
Spain	1,042 1,031 3	- 98,346 59,567	325 —
Colombia	5 292 2,089	1,682 184 11,265	76,317 49,156
Others	14,931 14,592 11.992	15,882 894,488 802,361	737,125 858,853

5, 5,702 6,548 3,333 1,712	Venezuela 1,215 707 12 6 26,120 11,820 Snain 1099 39.924	1,268 937 1,139 2,875 29,310	mary 1,648 1,535 919 71 74,908	a 2,655 1,761 707 254 117,828	U.K	Total: . 95,130 68,342 36,314 12,704 3,946,944	1964 1963 1962 1961 1964 1963	Value in HK\$'000 Numbe	1901 — 190 4	EXPORTS OF HONG KONG TRANSISTOR RADIOS	Others	Dominican Rep 715 761		1,046 169	55 1,177 443		a 1,682 1,368	Rep 1,405 1,049	1,169 1,281	Leone 2,885 1,345	1,694 1,605	Coast	2,196 1,899	un Rep 1,400 2,008		ela 4,092 2,699	Nigeria 6,790 20,504 1	Total:	1964 1963	1961 — 1964	7
99,644 67,444	11,820 300				59,461 322,505 36.897 595.066		963 1962	Numbers		OR RADIOS	16,811	1,517	1,573	2,455	141	1,002	1,006	1,998	1,056	3,147	1,860	1,510	1,088	1,962	3,210	3,588	19,484	63,408	1962	(HK\$ '000)	SIVAMELW AND
29,108	100	49,664	1,421	7,112	102,150 73.868	263,423	1961				15,081	430	3,578	1,860	355	13	775	1,883	1,052	3,319	1,987	2,512	337	1,211	2,670	2,492	23,096	62,651	1961		

EXPORTS OF HONG KONG HOUSEHOLD ENAMELWARE

EXPORTS OF HONG KONG IMITATION JEWELLERY

1961 — 1964

(HK\$ '000))
-------------	---

						1964	1963	1962	1961
Tota	1:					30,460	29,206	34,236	30,076
U. K.						7,059	10,046	14,841	16,338
U. S. A.						12,924	8,309	8,853	7,996
Nigeria						2,028	2,675	1,933	657
Australia						1,186	1,055	2,169	1,192
South Af	гіса					621	610	670	96
Canada						1,169	526	488	535
Others						5,473	5,985	5,282	3,262

EXPORTS OF HONG KONG RATTAN FURNITURE

1961 — 1964

			(HK\$ '000)	
	1964	1963	1962	1961
Total :	23,269	24,678	27,953	25,058
U. S. A	12,194	12,548	14,898	13,890
Australia	2,366	3,699	4,333	2,718
U. K	2,219	1,670	2,295	2,262
W. Germany	1,272	1,579	1,329	1,227
Canada	1,570	1,221	1,442	1,169
Others	3,648	3,961	3,656	3,792

COMPARISON OF VALUES OF IMPORTS, EXPORTS AND RE-EXPORTS OF MERCHANDISE

By countries for the years 1963 - 1964

(HK\$)

COUNTRY	IMPO	RTS		ORTS OF G PRODUCT	S RE-EX	PORTS
BRITISH COM	1047	1964	1963	1964	1963	1964
Aden	185,630	200,717	21,342,860	24,805,511	4,533,442	8,184,863
Australia	193,089,896	229,482,597	84,350,898	112,508,611	43,893,022	27,993,530
Brunei	493,281	1,011,651	2,479,487	2,642,121	3,759,507	4,913,868
Canada	97,480,374	118,502,603	85,275,478	115,895.828	11,794,702	12,304,880
Federation of Rhodesia and						
Nyasaland	16,916,528	15,189,041	8,875,785	10,260,240	115,620	449,346
Ceylon .	8,436,990	7,024,862	11,807,837	11,457,002	13,488,335	2,616,877
Cyprus .	62,615	115,772	5,550,027	3,264,987	85,875	131,451
Fiji	118,983	67,373	7,326,927	9,150,565	235,588	474,517
Gambia .	-	1,625,518	1,204,460	3,578,931	14,975	150,730
Ghana		145,712	23,537,687	23,743,264	1,998,677	3,646,313
Gibraltar .			4,385,107	5,317,880	443,631	720,695
India .	47,813,632	49,813,803	5,644,145	1,359,825	3,883,774	2,461,660
Jamaica .	286,174	226,430	7,699,712	9,116,467	604,032	591,345
Кепуа .	22,538,075	23,444,236	26,037,334	18,964,466	288,757	265,459
Malaya .	197,270,341	278,769,257	269,941,007	260,409,850	212,538,403	251,152,256
Malta .		3,472	2,821,707	5,000,453	60,420	18,649
Mauritius .	42,679	61,211	9,425,138	10,348,248	1,046,578	2,583,418
New Zealand	10.021,516	13,013,308	54,661,472	58,678,306	5,910,086	6,243,570
Nigeria	3,342,704	10,257,146	64,491,957	50,039,771	2,330,103	4,104,578
North Borneo	32,006,864	42,761,740	67,221,839	58,655,787	14,228,192	15,618,679
Pakistan .	174,377,421	177,360,029	7,684,565	11,383,468	10,257,919	8,595,850
Sarawak .	27,883,493	22,159,836	10,878,471	11,077,421	17,861,501	14,563,943
Sierra Leone			8,533,784	10,286,123	62,142	264,488
South Africa	73,076,930	71,617,369	51,643,316	56,393,195	9,782,964	6,178,605
Tanganyika .	49,104,020	52,091,622	5,004,388	4,703,133	300,366	352,162
Trinidad & Tobago	217,720	322,918	10,630,922	1 1,752,043	303,340	357,244
Uganda .	40,058,201	28,370,158	4,539,839	3,482,732	75,611	67,041
Kingdom United	859,853,578	838,275,696	863,837,286	968,657,025	43,202,912	55,026,959
Zanzibar	3,743,637	6,541,141	2,348,751	1,443,357	87,698	16,909
British Oceania		-,,,				
n.e.s	503,555	299,174	2,017,158	2,879,849	197,797	434,147

COMPARISON OF VALUES OF IMPORTS, EXPORTS AND RE-EXPORTS OF MERCHANDISE

By countries (continued)

COMPARISON OF VALUES OF IMPORTS, EXPORTS AND RE-EXPORTS OF MERCHANDISE

By countries (continued)

	IMPORTS			PORTS OF NG PRODUCTS	RE-EX	PORTS		IM	PORTS		PORTS OF NG PRODUCTS		
	1963	1964	1963	1964	1963	1964				HUNG KU	NO PRODUCIS	RE-EX	PORTS
								1963	1964	1963	1964	1963	1964
BRI. COM- MONWEALTH (Cont.)													
British Carib-													
bean Terri-	6 630	00.060	5 001 814	6 000 000	152 500	150 500	EUROPE						
tories, n.e.s.	6,539	89,263	5,321,716	6,283,920	173,720	150,539	Albania		-	-	_		-
West In- dies Federa-							Austria .	12,406.931	13,688,005	1,703,102	7.863,064	10.644	35,980
tion, n.e.s.	44,029	14,140	4,466,436	5,026,074	12,069	21,906	Belgium .	151,502,074	95,312,680	14,326,460	19,275,242	29,567,628	19,795,609
Papua and			.,,	2,020,011	12,007	21,000	Bulgaria	8,076,372	2,243	1,719	3,250	_	26,919
New Guinea	80,117	36,417	16,223,741	18,750,440	1,167,116	2,116,875	Czechoslovakia	11,796,037	9,964,192	562,200	273,382	_	_
British Com-							Denmark	15,241,644	18,859,579	23,795,212	36,843,703	1,233,736	1,396,738
monwealth,							Finland .	6,950,883	6,403,943	5,359,440	8,015,710	65,436	298,139
n.e.s, .	34,165	1,625,518	709,713	3,578,931	95,971	150,730	France	59,751,357	71,538,919	11,450,281	17,646,710	4,575,980	
ASIA	24141054	14.052.261	22.251.216	2 2 (2 4 2)	10 (20 000	10.005.153	Germany	57,751,557	71,550,717	11,420,201	17,040,710	4,373,960	5,087,933
Burma	34,141,954	14,953,261	22,351,316	3,363,431	12,638,992	10,097,153	(Eastern)	8,766,897	4,322,705	116,013	41,262	5,500	
Cambodia China (exclud-	71,563,608	52,225,148	17,793,794	12,763.915	43,662,103	22,944,810	Germany	0,700,077	4,522,705	110,015	41,202	3,300	
ing Formo-							(Western)	193,634,369	246,783,166	217,262,240	294,147,065	10,006,869	0 022 071
sa) · ·	1,486,917,103	1,969,979,114	8,278,063	13,012,621	61,821,863	46,707,913	Greece	78.594	1,319,251	4,108,520	3,669,403		8,833,071
Formosa (Tai-	-,	-,,,	-,,_,	,,		,,			742,185			133,352	772,239
wan)	172,190,076	178,466,248	9,156,340	15,444,482	50,477,014	54,628,535	Hungary .	8,844,518		456	2,350	- <u>17</u>	1,177
Indonesia ,	56,819,464	71,325,020	42,461,555	53,135,804	44,463,034	207,144,243	Iceland	-		768,745	1,245,797	—	8,907
Iran	48,126,885	40,184,610	12,373,294	8,913,408	1,701,975	2,548,035	Irish Republic	119,200	239,114	3,466,415	6,403,801	197,839	112,460
Iraq	266,400		1,095,016	1,474,365	135,530	24,697	Italy	120,173,203	164,915,880	34,898,881	41,527,219	13,189,576	20,969,538
Israel	73,822,452	32,694,917	881,443	631,933	15,120,357	9,060,775	Netherlands .	131,500,912	137,076,405	43,925,893	57,170,348	5,222,603	4,255,607
Japan Jordan	1,239,199,711 3,640	1,549,335,852 25,605	120,563,085 3,209,588	118,489,922 2,222,361	185,273,385 476,291	199,064,565 1,195,271	Norway	10,088,505	14,003,505	22,676,948	24,508,745	3,112,945	3,268,417
Jordan Laos	230,879	109,467	2,968,265	3,694,697	6,137,486	6,505,852	Poland	6,203,908	5,298,587	40,772	30,303		
Lebanon	222,930	321,594	9,157,711	8,645,409	1,919,505	1,450,487	Portugal	2,157,594	1,840,258	1,030,404	1,424,349	482,054	95,811
Macau	51,270,155	51,005,628	24,302,833	25,291,280	63,105,653	64,131,024	Rumania	21,912	_	18,201	5,400	_	
North Korea	4,280,815	9,758,712	1,269	19,030	464,079	2,574,843	Spain	3,334,702	1,722,462	3,247,844	11,216,116	500,036	1,066,048
North Viet-							Sweden .	30,502,203	41,330,514	64,346,058	77,972,859	768,119	819,879
nam	18,877,516	21,307,042	922,858	505,395	10,813,616	9,130,221	Switzerland .	166,607,310	173,827,933	14,797,804	23,685,211		
Persian Gulf							U.S.S.R.	9,889,230				6,307,781	7,494,037
Sheikdoms .	18,285,445	15,837,393	29,029,629	31,035,743	6,585,948	7,371,228			8,832,595	275,087	258,743	538	_
Philippines .	17,288,767	16,758,418	22,773,444	24,191,368	31,976,159	40.250,196	Turkey	885,144	2,399,853	1,174,976	1,072,964	10,599	13,362
Saudi Arabia and Yemen	13,744,687	14,016,726	14,634,161	17,864,480	930,944	1,457,724	Yugoslavia .	264,135	518,195	2,198	68,814	1,458	43,026
South Korea	49,264,168	56,973,253	1,771,950	838,808	17,263,096	21,701,486	AMERICA						
South Viet-	77,207,100	50,775,255	1,771,200	050,000	17,205,090	21,701,400	Argentina .	4,596,411	9,817,723	477,181	974,625	48,643	88,564
nam	47,808,302	14,526,909	7,614,214	9,389,181	12,904,851	14,199,163	Bolivia			800,666	1,176,757	13,817	29,141
Syria	4,304,462	7,032,943	3,559,864	931.317	814,053	1,037,155	Brazil .	69,808,807	72,926,044	333,294	226,899	17,100	36,333
Thailand	266,198,002	267,389,360	76,944,998	91,026,987	33,053,701	35,793,518	Ćhile			1,020,717	1,282,853	111,433	69,863
Asian Coun-	2						Colombia ,		42,750	2,253,117	3,629,800	16,210	7,850
tries, n.e.s.	13,453	_	1.001,908	1,777.097	698,331	1,263,719	Costa Rica .	7,500	<u></u>	1,485,938	1,096,608	50,906	34,041

COMPARISON OF VALUES OF IMPORTS, EXPORTS AND RE-EXPORTS OF MERCHANDISE

By countries (continued)

EXPORTS AND RE-EXPORTS OF MERCHANDISE

By countries (continued)

		By con	untries (contir	nued)				IMP	ORTS		PORTS OF	RE-EXI	PORTS
	IMPO	DRTS		ORTS OF NG PRODUCTS	RE-EXP	ORTS		1963	1964	1963	1964	1963	1964
	1963	1964	1963	1964	1963	1964	AFRICA (Cont.)						
AMERICA								313,454		161,235	40,726	78,385	81,495
(Cont.)							Guinea					169,571	
Cuba	6,600	8,050	22,673	_	6,000	41,310	Senegal		_	2,597,004	2,947,956		163,388
Dominican			2 005 455	2 0 (2 6 2 2	207.010	246.04	Mali · ·	_	_	539,959	18,508	51,061	27,190
Rep.			3,807,456	3,863,522	287,010	346,041	Mauritania .		_	3,960	39,803	_	_
Ecuador	119,546	145,462	2,324,156	2,862,947	68,546	123,646	Ivory Coast	<u> </u>	_	5,164,352	6,519,254	2,000	36,530
El Salvador . French & Nether-	2,850,551	863,009	2,483,775	2,862,728	22,923	125,082	French Community:						
lands West				11 100 505	1.070.000	2 0 (1 0 (0	W. Africa, n.e.	s, —	_	4,345,190	6,608,933		962
Indies	1,978,091	1,849,100	8,086,697	11,193,586	1,870,502	2,861,069	Cameroun Rep.	_		3,525,497	3,453,586	9,304	202,227
Guatemala	3,097,163	21,536,156	1,732,983	1,306,557	53,365	67,592	Togo · ·		-	871,115	1,462,656	-	
Haiti .	-		1,542,281	1,246,022	158,817	38,876	Liberia	-	-	8,361,723	6,762,950	1,505,747	1,257,395
Honduras	144,500		2,396,244	1,398,204	50,092	47,158	Somali Rep.			444,124	1,013,864	46,085	50,657
Mexico	19,493,673	16,571,865	5,584,123	5,092,536	1,473,190	1,455,103	Africa, n.e.s.	775,028	2,576,750	7,256,111	1,297,896	594,709	378,912
Nicaragua	2,922,972	2,915,566	2,596,108	1,862,209	36,326	135,139	Allica, Inc.s.	115,020	2,210,120	1,220,111	1,257,1050	57 1,107	570,712
Panama .	2,140.315	4,332,049	18,572,585	21,945,260	4,431,966	4,084,015	OCEANIA						
Paraguay .		106,850	852,562	440,889	15,055	26,600							
Peru	496,240	1,885,103	4,530,089	4,976,718	847,928	695,345	United States Oceania	2,072,926	1,791,331	28,667,314	24,918,274	18,876,698	17,675,513
U. S. A	784,395,139	983,014,577	973,750,263	1,227,243,953	37,093,597	46,490,854		347,875	125,150	9,488,227	9,028,928	3,336,325	2,534,902
Uruguay .	6,711,266	14,816,511	418,646	654,897	28,603	3,794	Oceania, n.e.s.	547,075	125,150	7,400,227	9,020,920	5,550,525	2,334,902
Venezuela .	299,744	387,104	18,979,280	24,236,759	722,801	1,343,671	Postal Packages	9,026,749	12,419,399	4,168,757	3,095,870		-
AFRICA								2,020,742	12,417,577				
Algeria Congo	58,004	327,699	1,733,400	2,849,139	1,119,983	3,693,394	Merchandise Total	7,411,938,708	8,550,556,627	3,831,031,637	4,427,620,079	1,160,195,000	1,355,951,820
Republic United Arab	-	1,107,760	4,879,815	6,434,118	31,468	65,316	Gold and Specie	329,249,272	156,079,364	-		259,847,073	156,829,500
Rep. (Egypt)	1,641,922	1,866,785	773,196	973,097	103,608	105,683	GRAND						
Ethiopia	2,816	55,491	8,120,939	8,071,867	44,836	43,861	TOTAL:	7,741,187,980	8,706,635,991	3,831,031,637	4,427,620,079	1,420,042,073	1,512,718,320)
French Com-			, .										
munity: Equa-			2 785 440	2 464 092	10 920	10 024							
torial Africa Libya	_	_	2,785,449 6,395,022	3,464,082 8,318,755	19,820 122,281	10,924 250,017							
Libya Malagasy	_		0,393,022	0,510,755	122,201	250,017							
Rep.	17,827	284,873	2,745,662	3,251,380	195,323	145,854							
Morocco .	195,346	7,997	672,794	266,004	111,038	8,112							
Mozambique .	2,857,901	3,114,843	3,150,761	3,362,471	2,297,757	1,963,108							
Angola		6,152	661,230	743,898	1,042,469	1,287,337							
Sudan	2,832,147	1,590,877	8,929,990	15,121,529	346,023	361,744							
Tunisia			414,560	818,469	175	5,350					,		

COMPARISON OF VALUES OF IMPORTS, EXPORTS AND RE-EXPORTS OF COMMODITIES

For the years 1963—1964

(In HK\$)

			EXPO	RTS		
	IMP	ORTS	HONG KONG	PRODUCTS	RE-EXI	PORTS
COMMODITY	1963	1964	1963	1964	1963	1964
Live animals, chiefly for food	313,630,695	376,688,802			4,408,440	3,922,600
Meat and meat preparations	89,732,917	135,313,655	1,919,513	2,023,536	3,118,018	5,750,739
Dairy products, eggs and honey	168,842,201	185,277,867	248,523	216,414	8,861,527	11,428,251
Fish and fish preparations	127,087,028	180,627,518	44,737,916	34,055,905	25,365,535	33,361,306
Cereals and cereal preparations	444,827,997	431,240,932	20,230,033	20,798,018	34,575,599	52,320,972
Fruits and vegetables	304,444,372	340,664,539	24,065,207	24,486,974	72,572,815	56,300,267
Sugar and sugar preparations	159,443,585	185,876,461	35,855,327	48,940,889	74,067,819	79,138,807
Coffee, tea, cocoa, spices and manufactures						
thereof	58,205,705	101,559,553	1,346,980	1,164,860	25,325,027	66,026,010
Feeding stuffs for animals (not including						
unmilled cereals)	28,905,501	25,137,297	2,195,843	2,402,593	4,203,157	2,650,339
Miscellaneous food preparations	38,310,521	49,701,221	25,671,470	26,340,656	7,343,742	9,501,044
Beverages	48,573,014	59,768,110	2,341,805	2,437,295	1,861,010	5,201,905
Tobacco and tobacco manufactures	122,732,159	129,917,989	57,974,590	56,137,535	5,736,138	5,250,025
Hides, skins and fur skins, undressed	5,884,571	9,330,836	2,214,889	2,565,159	3,252,253	6,806,340
Oil-seeds, oil nuts and oil kernels	39,204,907	31,124,319	_		19,587,220	15,426,204
Crude rubber, including synthetic and reclaimed	32,042,352	34,997,277	22,940		2,006,365	27,214,474
Wood, lumber and cork	86,572,775	83,033,727	3,920,863	4,460,130	5,374,727	7,796,174
Pulp and waste paper	1,327,295	1,006,101	1,875,848	3,371,329	1,214,747	1,340,134
Textile fibres and waste	502,776,619	564,436,018	10,651,101	11,458,250	19,744,978	18,579,091
Crude fertilizers and crude minerals, excluding						
coal, petroleum and precious stones	12,306,597	14,118,698	1,786,734	1,291,068	2,106,199	2,614,343
Metalliferous ores and metal scrap	15,569,082	22,272,153	51,031,205	59,124,498	248,859	214,430

COMPARISON OF VALUES OF IMPORTS, EXPORTS AND RE-EXPORTS OF COMMODITIES

(continued)

(In HK\$)

			EXPO	RTS		
	IMPORTS		HONG KONG	PRODUCTS	RE-EXP	ORTS
COMMODITY	1963	1964	1963	1964	1963	1964
Animal and vegetable crude materials, inedible, n.e.s. Mineral fuels, lubricants and related materials Animal and vegetable oils (not essential oils),	124,399,654 261,455,153	146,269,642 261,975,158	13,520,781 11,306	20,156,936 6,900	73,593,969 13,527,029	80,147,330 19,787,200
fats, greases and derivatives Chemical elements and compounds	63,434,764 96,653,836	71,546,241 104,302,725	4,071,436 3,734,571	3,861,155 2,866,465	16,904,365 15,080,688	11,313,855 14,546,941
Mineral tar and crude chemicals from coal, petroleum and natural gas Dyeing, tanning and colouring materials Medical and pharmaceutical products	941,786 68,480,624 108,514,610	871,790 81,000,810 105,615,855	 17,713,095 16,615,756	 18,393,761 17,292,671	14,805 27,368,111 93,502,046	30,855,504 70,762,889
Essential oils and perfume materials; toilet, polishing and cleansing preparations Fertilizers, manufactured	55,602,407 28,399,622	66,473,247 2,328,982	5,990,107	6,348,847	11,724,119 27,646,773	13,201,879 63,101
Explosives and miscellaneous chemical materials and products	215,074,054	309,775,344	8,032,869	6,731,697	36,114,202	45,849,590
Leather, leather manufactures, n.e.s., and dressed furs Rubber manufactures, n.e.s.	29,833,535 23,835,007	32,574,220 31,881,954	1,615,834 1,183,828	1,562,568 988,035	2,495,340 2,010,291	4,665,252 4,007,338
 Wood and cork manufactures (excluding furniture) Paper, paperboard and manufactures thereof Textile yarn, fabrics, made-up articles and 	37,798,722 166,855,515	39,007,790 203,989,756	13,933,577 10,095,191	11,707,401 8,705,588	1,776,420 18,075,072	2,509,687 19,439,394
related products	1,141,381,563	1,403,060,637	648,329,921	706,738,472	141,355,780	203,886,283

COMPARISON OF VALUES OF IMPORTS, EXPORTS AND RE-EXPORTS OF COMMODITIES

(continued) (In HK\$)

			EXPO	ORTS		
	IMP	ORTS	HONG KONG	PRODUCTS	RE-EX	PORTS
COMMODITY	1963	1964	1963	1964	1963	1964
Non-metallic mineral manufactures, n.e.s.	168,097,784	208,719,006	13,546,409	11,989,719	8,434,733	11,630,734
Silver, platinum, gems and jewellery	343,084,626	221,713,258	76,057,676	80,463,292	155,123,744	166,252,988
Base metals	341,307,947	439,341,775	35,687,152	42,447,450	14,776,725	25,741,952
Manufactures of metals	83,148,346	118,695,557	140,909,531	145,902,491	6,138,222	20,668,554
Machinery other than electric	344,309,680	424,442,710	20,992,965	24,421,292	23,325,634	31,922,044
Electric machinery apparatus and appliances	344,602,170	409,349,791	152,654,234	186,305,551	19,498,468	23,439,825
Transport equipment	166,194,442	190,512,569	22,368,526	14,855,417	12,057,822	16,638,942
Prefabricated buildings; sanitary, plumbing,						
heating and lighting fixtures and fittings .	25,437,488	26,652,384	75,458,846	94,772,491	995,504	1,295,194
Furniture and fixtures	11,109,759	16,098,411	41,401,351	39,806,423	1,429,336	1,083,964
Travel goods, handbags, and similar articles	5,971,210	10,561,993	29,136,086	38,715,522	205,607	490,842
Clothing	116,538,218	179,858,404	1,382,875,445	1,619,692,385	12,103,472	21,981,260
Footwear	23,020,032	40,712,936	146,334,064	174,593,580	652,870	1,182,905
Professional, scientific and controlling instru-						
ments; photographic and optical goods;						
watches and clocks	209,546,346	221,201,688	29,511,742	24,224,278	52,172,823	49,560,637
Miscellaneous manufactured articles, n.e.s.	187,372,635	197,529,966	612,387,314	806,530,140	38,719,670	45,443,628
Postal Packages	9,026,749	12,419,399	4,168,757	3,905,870	_	_
Live animals, not for food	1,339,107	1,449,530	62,500		1,262,692	966,340
Commodities, n.e.s.	8,841,424	8,530,026	14.539,980	12,358,573	6,064,099	5,772,313
Merchandise Total	7,411,938,708	8,550,556,627	3,831,031,637	4,427,620,079	1,160,195,000	1,355,951,820
Gold and Specie	329,249,272	156,079,364		—	259,847,073	156,829,500
GRAND TOTAL	7,741,187,980	8,706,635,991	3,831,031,637	4,427,620,079	1,420,042,073	1,512,781,320

HONG KONG HOLIDAY LIST FOR 1965

GENERAL HOLIDAYS:

Every Sunday	
The first week-day in January]	Friday, 1st January.
Chinese New Year's Day	Tuesday, 2nd February.
The day following Chinese New Year's Day V	Wednesday, 3rd February.
Good Friday 1	Friday, 16th April.
	Saturday, 17th April.
Easter Monday N	Monday, 19th April.
The Birthday of Her Majesty the Queen 7	Tuesday, 27th April.
Whit Monday N	Monday, 7th June.
	Thursday, 1st July.
The first Monday in August N	Monday, 2nd August.
The 30th day of August N	Monday, 30th August.
Chinese Mid-Autumn Festival Day F	Friday, 10th September.
The third Monday in October N	Monday, 18th October.
The day following Remembrance Sunday N	Monday, 15th November.
Christmas Day S	Saturday, 25th December.
The 27th day of December N	Monday, 27th December.

SCHOOL HOLIDAY:

Commonwealth Day Monday, 24th May.

HONG KONG GENERAL CHAMBER

OF COMMERCE

(ESTABLISHED 1861)

LIST OF MEMBERS

as at 1st February, 1965 With the date of Election to Membership

FIRMS

- A.B.C. Company 1963 Exporters, 1004 Shui Hing House, Kowloon.
- Abdool.illy Ebrahim & Co., (H.K.) Ltd. .. 1940 Import/Export, Manufacturers, 21 Wyndham St., 2nd floor, Hong Kong.
- Adal Trading Co. 1963 Import/Export, Room 14B Printing House, Hong Kong.
- Adlance Enterprises Ltd. 1961 Import/Export, Room 502, 72 Nathan Rd., Kowloon.
- Advertising & Publicity Bureau Ltd. 1960 Publicity & Advertising Agents, 701-706 Marina House, Hong Kong.
- Aero Technical Corporation Ltd. 1961 Import/Export, Aviation and Industrial Engineers, Manufacturers' Representatives, 636-9 Alexandra House, Hong Kong.
- Agencia Commercial "Progresso" Ltd. .. 1947 Import/Export, 443-4 Alexandra House, Hong Kong.

- Alexandra, James & Co., Ltd. 1948 General Import/Export, Commission Agents, 512-3, No. 9 Ice House Street, Hong Kong.

Allied Traders Ltd. 1961 Import/Export, 801 Shui Hing House, Kowloon.

Amalgamated World Exports (H.K.) Ltd. 1962 Import/Export, Manufacturers Keprescutatives, 7-9 Hollywood Ro; d, 2nd floor, Hong Kong.

- Amerex International (Hong Kong) Ltd. -- 1961 Import/Export, 708-9 Takshing House, Hong Kong.

American International Underwriters, Ltd. 1949 General Insurance, 12-14 Queen's Road, C., Hong Kong.

American President Lines, Ltd. 1918 Steamship Owners and Operators, St. George's Bldg., Hong Kong.

Arnoy Canning Corporation (Hong Kong) Ltd. 1952 General Import/Export, Manufacturers, 1404/5 Hang Seng Bank Bldg., Hong Kong.

Anco Rubber Industrial Co., Ltd. 1963 Manufacturers, 64 Tsun Yip Street, Kun Tong, Kowloon.

Anderson & Ashe Ltd. 1926 Marine Surveyors and Consulting Engineers, 1924-5 Union House, Hong Kong.

Arahold & Co., Ltd. 1935 Engineers and Contractors, 301 Holland House, Hong Kong.

Arnhold Trading Co., Ltd. 1936 Import/Export, Gloucester Bldg, 5th floor, Hong Kong.

- Asia Agencies 1947 Import/Export, Rutton Building, 1st Aoor Hong Kong.
- Asia Camphor Mfg. Co., Ltd. ... 1951 Manufacturers, 215 Man Yee Building, Hong Kong.
- Asia General Agencies 1961 General Import/Export, Manufacturers' Representatives, Commission Agents, 312 Mercantile Bank Bldg., Hong Kong.
- Asia Magazines Ltd. 1961 Publishers, Lok Hoi Tong Bldg., 10th, 11th and 12th floors, Hong Kong.

Assaninal, G. & Co. (H.K.) Ltd. 1950 Import/Export, 3 Hollywood Road, Ground floor, Hong Kong.

Astra Hong Kong Trading Corp. 1959 General Import/Export, Buying Agents, 1924 Union House, Hong Kong.

Anstralian Leathers (Hong Konz) Ltd. ., 1957 Import/Export, 1926 Union House, Hong Kong.

Bank of Tokyo Ltd. The 1960 Caxton House, Grd. Floor, Duddell St., Hong Kong.

Banque Belge pour l'Etranger (Extreme-Orient) S.A. 1946 Edinburgh House, Hong Kong.

- Barretto Shipping (Hong Kong) Ltd. . . 1957 Shipping, 1202/4 Wing On Life Bldg., Hong Kong.
- Rayer China Co., Ltd. 1959 Importers, 1916 Union House, Hongkong.

- Beraha, M. & Co. Ltd. General Import/Export, Commission Agents, 303 Man Yee Bldg., Hong Kong.

- Blne Taxicabs Ltd. The 1948 Taxicab Service, Junction of Waterloo Rd. and Homantin Street, Kowloon.
- Bonnis Hair Products Manufactory . . . 1965 Import/Export, Manufacturers, Room 304, 6 Queen's Road Central, Hong Kong.
- Borneo Snmatra Trading Co. (H.K.) Ltd. 1953 Import/Export, 502 Man Yee Bldg., Hong Kong.

- Brcckwoldt & Co. (H.K.) Ltd. ... 1960 Import/Export, Commission Agents, Milton Mansion, 2nd floor, 96 Nathan Road, Kowloon.
- Bright & Co. 1961 Import/Export, 1435 Central Building, Hong Kong
- Brightening Initation Jewellery Fty. ... 1959 Manufacturers, 82 Wing Lok Street E., 1st floor, Hong Kong.

Atlas Jm Import floor, Import/Export, 40 Fuk Wing Street, Grd, floor, Kowloon,

- British-American Tobacco Co. (H.K.) Ltd. 1903 Distributors, 256 Gloucester Road, Hong Kong.
- British General Electric Co., Ltd. The .. 1915 Electrical Engineers, Manufacturers, Union House, Hong Kong.
- British International Underwriters 1961 Insurance and Commission Agents, 514-6 Windsor House, Hong Kong,
- British Overseas Airways Corporation 1947 International Airline, 126 Alexandra House, Hong Kong.
- Bunge & Co., Ltd. 1947 General Merchants and Agents, 1825 Union House, Hong Kong.
- Bunnan Tong & Co., Ltd. 1928 Import/Export, Marina House, 1st floor, Hong Kong.
- Bun's Investment Corporation 1965 import/Export, Manufacturers' Representatives, 801 Mabel House, 591 Nathan Road, Kowloon.
- Burkill, A. R. & Sons (Hong Kong) Ltd. 1948 Import/Export, Insurance, 109 Edinburgh House, Hong Kong.
- Burwill Metals (1961) Ltd. 1951 Import/Export, Commission Agents, 32 Printing House, Hong Kong.
- Butterfield & Swire (Hong Kong) Ltd. .. 1903 Shipping, Industrial and Insurance Maningers and Agents, Union House, Hong Kong.
- A. C. Limited 1960 Import/Export, 806-7 Shell House, Hong C. A. C. Limited Kong.
- tered Bank Building, Hong Kong,
- Cable & Wireless Ltd. 1947 International Telecommunications, Mercury House, Hong Kong.
- Caldbeck Macgregor & Co., Ltd. 1895 Wine and Spirit Merchants, 116 Union House, Hong Kong.
- Caltex (Asia) Ltd. 1947 Petrcleum Products, Edinburgh House, 7th floor, Hong Kong.
- Canadian Pacific Steamship Ltd. 1917 Steamship Operators, 125 Union House, Hong Kong.
- Canton Bros. Rubber Co. (1935) Ltd. 1938 Jardine House, 12th floor, Hong Kong.
- Marine and Cargo Surveyors, 828-31 Union House, Hong Kong.
- Carter Wallace (Hong Kong) Ltd. 1963 Exporters, Manufacturers, Distributors, 141 Union House, Hong Kong.
- Carreras Limited 1964 Importers, Distributors, c/o Dodwell & Co., Ltd., 135 Union House, Hong Kong.
- House, Hong Kong.

- House, Hong Kong.
- Cathay Pacific Airways, Ltd. 1947 Airline, 9 Connaught Road, C., Hong Kong.
- Cathay Traders (H.K.) Ltd. 1952 Import/Export, 28 Gilman Bazaar, Hong Kong.
- Caudron, K. & Co. 1946 General Import, Indenting Agents, Manufacturers' Representatives, Caxton House, Hong Kong,
- Central Textiles (H.K.) Ltd. 1958 Manufacturers, 937 Union House, Hong Kong.
- Central Trading Co., Ltd. 1934 Import/Export, Manufacturers' Representatives, 318 Marina House, Hong Kong,
- General Import/Export, 11 Cameron Road, Kowloon.
- Champagne Engineering Corp. Ltd. 1959 Manufacturers and Dealers, 15-17 Hing Yip St., 2nd floor, Kun Tong, Kowloon,
- Champion Plastics Manufacturing Co., Ltd. 1960 Exporters, Manufacturers, 928 Cheung Sha Wan Road, Kowloon,
- Chan Tem Fat, Ltd. 1962 Import/Export, Manufacturers' Representatives, Commission Agents, 5 Queen's St., 1st floor, Hong Kong,
- Chandler, William & Co., Ltd. 1950 Exporters, Manufacturers, 1335 Central Building, Hong Kong.
- Chang H. C. & Co. 1950 General Import / Export, 708 Marina House, Hong Kong.
- Chanrai J. T. (H.K.) Ltd. 1950 Import/Export, Indenting Agents, 73 Wyndham St., Grd. floor, Hong Kong. 73
- Charlotte Horstmann Ltd. 1964 Exporters, Manufacturers, 16 Peninsula Court, Kowloon.
- Chase Manhattan Bank, The 1964 15 Queen's Road, Central, Hong Kong.
- Chau, Kenneth & Co. 1963 Public Accountants, 302 China Emporium Bldg., Hong Kong.
- Che Foong & Co. 1963 Import/Export, Jam Fair Bldg., 13th Flr. 39.41 Des Voeux Road C., Hong Kong.
- Che San & Co. 1955 Import/Export, Distributors, Agents, 56/8 Des Vocux Road, C., Hong Kong.
- General Import/Export, 41 Pottinger St., Chellaram, D. Grd. floor, Hong Kong.

- Wellington House, Hong Kong,
- Cheong-Leen, H. & Co. 1946 Import/Export, 310 Yu To Sang Bldg., Hong Kong.
- Hong Kong.
- Hong Kong.
- Cheoy Lee Shipyard 1960 Shipbuilding, Shiprepairing, Ngau Chi Wan. Kowloon.
- Exporters, 1206 Union House, Hong Kong.
- Chesterfield Manufacturing Co., Ltd. 1963 Impost/Export, Manufacturers' Representatives. 1503 Hang Chong Bldg., Hong Kong.
- Hong Kong.
- Kong.
- 1st floor, Hong Kong.
- Cheung, T. & Co., Ltd. 1955 General import/Export, Manufacturers' Representatives, 9 lce House Street, Hong Kong.
- Cheung Tai Hong Ltd. Import/Export, 187 Wing Lok St., West, .. 1950 lst floor, Hong Kong.
- Cheung Tai Mercantile Agencies 1964 Import/Export, 402-B Wilson House, Hong Kong.
- Chiap Hua Flashlights Ltd. 1958 Manufacturers, 23 Bailey Street, Hunghom, Kowloon.
- Chik Fung Co. Import/Export, 707 Union House, Hong .. 1946 Kong.
- Chin Nam & Co. 1964 Import/Export, 17 On Lan Street, 1st floor, Hong Kong.
- China Cold Storage & Eng. Co., Ltd. ... 1960 Cold Storage and Manufacturers of Air Conditioners, 105-106 Takshing House, Houg Kong.
- China Dyeing Works, Ltd. 1952 Dyers, Bleachers and Finishers, 819 Union House, Hong Kong.
- China Egg Produce Co. (H.K.) Ltd. 1952 Cold Storage, 25 Chun Tin Street, Hunghom, Kowloon.
- China Embroidery Co. 1956 General Import/Export, Manufacturers, Wing Ting Bldg., Hong Kong.
- China Emporium Ltd. Department Store, 62A-68 Queen's Road, .. 1949 C., Hong Kong.

- Alexandra House, Hong Kong.
- China Handicraft Co. 1954 Manufacturers, Long Wah Bldg., Grd. & Ist floer, 17-A Lock Road, Kowloon,
- China Light & Power Co., Ltd. 1915 Public Utility, 147 Argyle Street, Kowloon.
- China Merchandising Corp. Ltd. .. . 1964 Import/Export, 112 Alexandra House, Hong Kong.
- China Motor Agencies & Sales Co. 1948 General Import/Export, 25 Henry House, Hong Kong.
- China New Guinea Mercantile Co., Ltd. .. 1948 Import/Export, Commission Agents, 507-8 Marina House, Hong Kong,
- China Provident Co., Ltd. 1915 Warehousemen, 171-8 Connaught Road, West, Hong Kong.
- China Resources Co. 1952 General Import/Export, Bank of China Building, Hong Kong,
- China Trading Corporation, The 1948 Import/Export, Manufacturers' Representatives, 220-1 Alexandra House, Hong Kong.
- China Underwriters Life & General In-Hong Kong.
- tives, Marina House, 1st floor, Hong Kong.
- ., 1948 Chingman & Sons, Ltd. Import/Export, Manufacturers, 402 Chartered Bauk Bldg., Hong Kong,
- 831-2 Man Yee Bldg., Hong Kong.
- Chortimall, K. A. J. & Co. (H.K.) Ltd. 1936 General Import/Export, 35 Wyndham St., Hong Kong.
- Chow, T. C. & Co., Ltd. 1965 Import/Export, 328 Man Yee Building, Hong Kong.
- Choy Brothers & Co., Ltd. 1955 General Import/Export, 80-82 Queen's Road, C., 4th Soor, Hong Kong.
- Choy Lee Lung Metal Factory Ltd. 1955 Exporters, Manufacturers, 280 Electric Road, Grd. floor, Hong Kong,
- Kong.
- Chuen Sun Knitting Factory, Ltd. .. ., 1952 Manufacturers, 249 Des Vocux Road, C., Hong Kong.
- Chun On Fire Insurance Co., Ltd. 1903 Fire Insurance, 8 Queen's Road, W., Hong Kong.
- 1951 Wing Street, Shamshuipo, Kowloon.

Chung Mei Manufactory Ltd. 1960 Manufacturers, 58 Pau Chung St., To Kwa Wan, Kowloon.

- Chung Nam Weaving Factory Ltd. . . . 1948 Weavers, 705 Union House, Hong Kong.

- Colgate-Palmolive (H.K.) Ltd. 1960 Import/Export, 1201 Hang Seng Bank Bldg., Hong Kong.
- Colviko Far Eastern Co. 1962 Import/Export, 1104 Takshing House, Hong Kong.
- Comluck Corporation 1960 Exporters, Manufacturers, 602 Man Yee Bidg., Hong Kong.
- Commerce & Industry Suppliers Ltd. 1954 Import/Export, 909 Shell House, Hong Kong.
- Compagnie Maritime des Chargeurs Reunis 1963 Shipowners, 1717 Central Building, Hong Kong.
- Connell, H. & Co., Ltd. 1946 Import/Export, 306 Central House, Hong Kong.
- Connell Brothers Co. (H.K.) Ltd. ..., 1910 General Import/Export, 607 Holland House, Hong Kong
- Continental Rubber Manufactory Ltd. 1940 Manufacturers, 61 Winslow St., Hunghom, Kowloon.
- Cordial Co., Ltd. The 1953 Import/Export, 54A Nathan Road, Kowloon.
- Corn Products Co. (Hongkong) Ltd. 1963 Manufacturers, 702 Takshing House, Hong Kong.
- Coronet Industries Ltd. 1964 Manufacturers, 650 Castle Peak Road, 6th floor, Kowloon.

- Cowan & Co. .. 1953 Import/Expore, 39 Beech Street, Kowloon.
- Cowie, John & Co., Ltd. 1950 Import/Export, 1101-3 Union House, Hong Kong.

- Cyanamid (Far East) Ltd. 1963 Importers, 901-2 Hang Seng Bank Bldg., Hong Kong.
- Dah Chong Hong, Ltd. 1957 General Import/Export, Hang Seng Bimk Bldg., 4th floor, Hong Kong.

- Dal.mal & Sons (H.K.) Ltd. 1949 Import/Export, Manufacturers' Representatives, 45 Pottinger Street, Hong Kong.
- Danby & Hance Ltd. 1946 Import/Export, Manufacturers' Agents, 405 Edinburgh House, Hong Kong.
- Danemann Watch Case Factory Ltd. 1960 Mapufacturers, 1069 Tung Chau St., Grd. floor, Kowloon.
- David & Co. (London) Ltd. 1964 Buying Agents, 402 Bank of East Asia Bldg., Mongkok, Kowloon.
- David Trading Co. 1962 Import/Export, 604, Wing Ting Building, Hong Kong.
- Davie, Boag & Co., Ltd. 1923 General Import/Export, Jardine House, 12th floor, Hong Kong.
- Dayaram & Sons (Export Department) .. 1947 import/Export, 55 Wyndham Street, Hong Kong.

- Debs Brothers & Co. (Hongkong) Ltd. .. 1948 Import/Export, 120 Wang Hing Bldg., Hong Kong.
- Decorator Supply Co., Ltd. 1963 Import/Export, 522 Central Building, Hong Kong.

- Dependable Garment Mfg. Co. 1963 Manufacturers, C4 Mirador Mansion, 10th Roor, Nathan Road, Kowloon.

- Deutsch-Asiatische Bank 1959 Hang Chong Building, Hong Kong.

- Dialdas, M. & Sons 1946 Import/Export, 402 Hing Fat House, Hong Kong.

- Dietz, R. E. Co., Ltd. 1957 Exporters, Manufacturers, 41 Wong Chuk Hang Road, Hong Kong,
- Din-Wai Electrical Manufacturing Co. 1961 Manufacturers, 47-49 Hoi Yuen Road, Kun Tong, Kowloon.
- Dodwell Motors Ltd. 1946 Distributors, Union House, Hong Kong.
- Dong Fung & Co. 1965 Import/Export, Manuf.ncturers' Representatives, 53 Queen's Road Central, 2nd Aloor, Hong Kong.

- Doulatram, G. & Sons (H.K.) Ltd. ..., 1961 Import/Export, 43 Pottinger Street, Hong Kong.

- Dunlop Rubber Co. (China) Ltd. The ., 1932 Import/Export, 207/210 Marina House, Hong Kong.

- Eagle and Globe Steel Co., Ltd. The ... 1941 Manufacturers, Distributors, 302 Gloucester Building, Hong Kong.

- East Coast Enterprise Corporation ..., 1961 Import/Export, Commission Agents, 613 China Building, Hong Kong.
- Eastern Cotton Mills Ltd. 1958 Cotton Spinners, 804/5 Fu House, 7 Ice House St., Hong Kong.

Eastern Zone Industrial Co., Ltd. 1953 Import/Export, Manufacturers' Representatives, 33 King's Road, Hong Kong.

- Edmond, Graciela & Co. Ltd. 1963 Import/Export, Manufacturers, Chungking Mansions, Block A, 3rd floor, 36 Nathan Road, Kowloon,
- Eisenberg & Co., Ltd. 1960 Import/Export, 831 Central Building, Hong Kong.
- Electra Instruments Ltd. 1963 Import/Export, Manufacturers, 307 Great China House, Hong Kong.
- Elias & Co., Ltd. 1958 Exporters, Buying Agents, 208 Holland House, Hong Kong.
- Emanson Company 1962 Import/Export, Manufacturers, Alpha House, 7th floor, Nathan Road, Kowloon.
- Empire Trading & Agency Co. 1960 Import/Export, Commission Agents, 12 St. George's Building, Hong Kong.
- Emsons (HK) Corporation 1963 Import/Export, 75-77 Wyndham Street, Hong Kong.
- Eric White Associates (H.K.) Ltd. 1962 Public Relations Consultants, 901 Queen's Theatre Bldg., Hong Kong.
- Ernest Trading Corporation 1950 General Import/Export, 250 Alexandra House, Hong Kong.
- Esmail, H. M. H. & Sons 1941 Import/Export, Manufacturers, 1003 Hang Seng Bank Bldg., Hong Kong.
- Esso Standard Oil (Hong Kong) Ltd. ... 1962 Marketing Petroleum Products, Li Po Chun Chambers, 15th floor, Hong Kong.
- Everhright Trading Corporation 1962 Import/Export, Buying Agents, Manufacturers' Representatives, 204 Wilson House, 25-27, Wyndham Street, Hong Kong.
- Everett Steamship Corporation S/A 1946 Steamship Operators, 230 Union House, Hong Kong.
- Everlast Manufacturing Co. 1956 Exporters, Manufacturers, 1101 Hing Wai Bldg., Hong Kong.

- Falconer, George & Co. (H.K.) Ltd., 1949 Jewellers, Alexandra House, Grd. floor, Hong Kong.
- Far East Associated Traders, Ltd. ... 1956 General Import/Export, Insurance Agents, 614 Holland House, Hong Kong.
- Far East Commercial Co., Ltd. The 1952 Exporters, Commission Agents, 13 Hollywood Road, 2nd floor, Hong Kong.
- Far East Commodities (1950) Ltd. 1949 General Import/Export, 33 St. George's Bldg., Hong Kong.
- Far East Enamel Factory (H.K.) Ltd. .. 1957 Manufacturers, 64 Sham Chun St., Mongkok, Kowloon,
- Far East Oxygen & Acetylene Co. ... 1962 Manufacturers of Industrial Gases, 313 Chartered Bank Bldg., Hong Kong.
- Far Eastern Operating Corporation Ltd. .. 1962 Import/Export, 301-302 Hongkong Bank Bldg., Mongkok, Kowloon.

- Federation of Hong Kong Industries, The .. 1960 Promoters of Inclusties in the Colony, United Chinese Bank Bldg., 12th floor, Hong Kong.

- Fennkong Limited 1963 Import/Export, 1103 Hang Chong Bldg., Hong Kong.

- Fing Lee Co. 1947 Import/Export, Commission Agents and Manufacturers' Representatives, 106 Pedder Building, Hong Kong.
- First National City Bank 1903 2, Queen's Road C., Hong Kong.
- Flamingo Garment Mannfacturing Co., Ltd. 1963 Manufacturers, 479 Castle Feak Road, 6th
- Floline Trading Co. Ltd. 1962 Import/Export, 106 Hing Fat House, Hong Kong.

floor, Kowloon.

- Foo Kwong (Cutlery) Metal Works Ltd. ., 1962 Import/Export, 1504-7 Ka Wah Bank Bldg Hong Kong.
- Fook Sing Electric Bulbs Factory, Ltd. .. 1960 Exporters, Manufacturers, 249-253 Un Chau St., 3rd floor, Kowloon.

- Frank Trading Corporation 1964 Import/Export, 80 Nathan Road, 14th floor, B, Kowloon.
- Freezinhot Bottle Co., Ltd. 1960 Manufacturers, Chungking Mansions, Al, 3rd floor, Kowloon.
- Friden International S.A. 1965 Import/Export, 72 Nathan Road, 7th floor, Kowloon.
- Friesland Trading Co., Ltd. The ..., 1939 General Import/Export, Holland House, Ist floor, Hong Kong.
- Fun Fat Trading Co. 1960 Import/Export, 223 Wing Lok St., West, Hong Kong.
- Fung Chau Chip 1956 Import/Export, 127 Leighton Road, Hong Kong.

- Fung Hang Electrical Works 1956 Import/Export, Manufacturers, 604 C.M.A. Bldg., Hong Kong.
- Fung Keong Rubber Manufactory Ltd. .. 1938 Manufacturers, 409 Shaukiwan Road, Hong Kong.
- Gabbott, F. R. & Co., Ltd. 1947 Import/Export, 420 Edinburgh House, Hong Kong.
- Galaxy Manufacturing Corp. (H.K.) Ltd. 1961 Import/Export, Manufacturers' Representatives, 504 Hang Chong Bldg., 5 Queen's Road Central, Hong Kong.
- Gande, Price & Co., Ltd. 1947 Wine Merchants, 7 Chater Road, Houg Kong,

- Gary Company Ltd. 1964 Import/Export, Manufacturers' Representatives, 520 Man Yee Bldg., Hong Kong,

- General Commercial Corp. Ltd. 1958 Import/Export, 302 Union House, Hong Kong.
- General Far Eastern Trading Co. Ltd. .. 1964 General Import/Export, P. & O. Building, 9th floor, Connaught Road Central, Hong Kong.

- Gibb, Livingston & Co., Ltd. 1861 General Merchants, Shipping, Insurance and Govt. Agents, Hang Seng Bank Bldg., Ilth floor, Hongkong.
- Gidumal, O.K. & Watumull Ltd. .. , 1957 hnport/Export, 57 Wyndham Street, Hong Kong.

- Gill, F. B. 1952 Marine Surveyors, 302-3 Fung House, Hong Kong.
- Gilman & Co., Ltd. 1861 Import/Export, Shipping, Insurance Motor Agents, Alexandra House, 9th floor, Hong Kong.
- Hong Kong.
- Kong.
- Chambers, Hong Kong.
- Hong Kong.
- Goddard & Co., Ltd. 1951 Import/Export, Manufacturers' Representatives, 103/4 Victory House, Hong Kong.
- Golden Industrials Ltd. 1965 Import/Export, Commission Agents, 606-8 Pioneer Building, Mongkok, Kowloon.
- House Street, Hong Kong.
- Goodwill Import Export Co. 1950 Import/Export, Manufacturers' Representatives, 1005 Commercial House, Hong Kong
- tatives, 63 Printing House, Hong Kong.
- Goodyear Trading Co. 1963 Exporters, Manufacturers, 603B Fife Building, Kowloon.
- Gordon Woodroffe & Co. (Far East) Ltd. .. 1950 Import/Export, Manufacturers' Agents, 319-22 Edinburgh House, Hong Kong,
- Gosho Co., Ltd. (H.K. Branch), The .. , 1960 Import/Export, 1002-5 Takshing House, Hong Kong.
- Grand Manufacturing Co. 1963 Exporters, Manufacturers, Grand Industrial Bldg., 750 Cheungshawan Road, Kowloon.
- Grandeur Aluminium Mfg. Co., Ltd. ... 1960 Manufacturers, LZ 3390 Ngau Tau Kok, Kowloon.
- Bldg., Hong Kong.
- Representatives, 840/842 Alexandra House, Hong Kong.
- Green Island Cement Co., Ltd. 1900 Import/Export, Manufacturers, Lane, Crawford House, Hong Kong.

- Wanchai Road, 1st floor, Hong Kong.
- Import/Export, 502 Chinese General Chamber of Commerce Bldg., Hong Kong.
- tives, 43 Wyndham Street, Hong Kong.
- Gutwirth & Sons (M) Ltd. 1953 Import/Export, 1313-1315 Central Building, Hong Kong.
- Haking W. Industries (Mechanics & Optics) Ltd. 1948 Manufacturers, 494 King's Road, Hong Kong.
- Hale, Hamilton (Hong Kong) Ltd. .. . 1956* General Import/Export, 261 Prince Edward Road, Grd. floor, Kowloon.
- Halford & Company 1963 Import/Export, 40 Stanley Street, 1st floor, Hong Kong.
- Hang Cheong Tai Import & Export Co. .. 1961 Import/Export, 19 Queen's Street, 2nd floor. Hong Kong.
- Hang Cheung Shing Manufacturers, 43 Queen's Road, C., Hong .. 1949 Kong.
- Hang Seng Bank, Ltd. 1959 77 Des Voeux Rd., C., Hong Kong.
- Hong Kong.
- Hang Tai & Fungs Co., Ltd. 1946 Import/Export, Commission Agents, 205 Fu House, Hong Kong.
- Hong Kong.
- Hardy Development Co. (H.K.) Ltd. 1951 Import/Export, Manufacturers' Representatives, 504-5 Gloucester Building, Hong Kong.
- .. 1953 Harilela's Harilela's General Import/Export, 32-4 Nathan Road, Kowloon.
- Harley Mullion & Co. (Hong Kong) Ltd. .. 1963 Shipping, 608 Shell House, Hong Kong.
- Harms & Marcus (H.K.) Ltd. 1958 Import/Export, 805/7 Yu To Sang Bldg., Hong Kong.
- Oucen's Road, Central, Hong Kong,

- Real Estate Agents, Surveyors, Property Consultants, Union House, 14th floor, Hong Kong.
- Harrisons & Crosfield (Hong Kong) Ltd. .. 1961 General Merchants, Insurance and Commission Agents, 403A Chartered Bank Bldg., Hong Kong.
- Harvey Main & Co., Ltd. 1955 Technical and Scientific Engineers, 310-311 Gloucester Building, Hong Kong.
- Hay Nien Co., Ltd. 1961 Import/Export, 8th floor, B, 18 Fenwick Street, Hong Kong.
- Hechtel, O.P. & Co., Ltd. 1962 Import/Export, 8th floor, B, 18 Fenwick Street, Hong Kong.
- Heera Trading Co. (H.K.) Ltd 1947 Import/Export, Indenters, 2-4 Li Yuen St., West, Hong Kong.
- Heng Kei Hong 1964 General Import/Export, 1106 Central Building, Hong Kong.
- Heng Lee & Co. 1962 Import/Export, Manufacturers' Representatives, 92 Jervois Street, 1st floor, Hong Kong.
- Henry Electrical (Hongkong) Corporation .. 1962 Import/Export, Manufacturers, 414 Kun Tong Road, 3rd floor, Kun Tong, Kowloon.
- Henry Handicraft Factory Ltd. 1963 Import/Export, Manufacturers, 209 Great China House, Hong Kong.
- Kowloon
- Heong Tung Hong 1964 Import/Export, Manufacturers, 2 San Lau Street, Ground floor, Kowloon,
- Herald International, Ltd. 1957 Import/Export, 801/5 Wing On Life Bldg., Hong Kong.
- Hermes & Co., Ltd. 1962 Import/Export, Grand Building, 7th floor, Hong Kong.
- Herring, G. (H.K.) Ltd. 1957 Manufacturers, Beutron House, 152 Island Road, Aberdeen, Hong Kong.
- Hilton of Hong Kong, Ltd. 1964 Hoteliers, 2A Queen's Road, C., Hong Kong.
- Hind Corporation 1954 Import/Export, 13 Hollywood Road, Grd. floor, Hong Kong.
- Hindustan Trading Co., Ltd. 1956 Import/Export, 102-103 Mohan's House, Hong Kong.
- floor, Hong Kong.
- Hing Wah Battery Factory (H.K.) Ltd. .. 1956 Manufacturers, 82 To Kwa Wan Road, Kowloon.

- Harriman Realty Co., Ltd. 1948 Hinson Co., Ltd. 1954 General Import/Export, 802-5 Shell House. Hong Kong.
 - Hip Hing Hong Co., Ltd. 1954 Import/Export, Manufacturers' Representatives, 34 Ko Shing St., Hong Kong.
 - Hip Shing Cheong 1962 Import/Export, 80 Jervois Street, Hong Kong.
 - Hip Shing Industrial Factory Ltd. 1957 Manufacturers, 65/7 King Yip St., Kun Tong, Kowloon,
 - Hip Shing Tai Co. 1960 Import/Export, 9 Kwong Yuen St., East, Hong Kong.
 - Wah Street, Castle Peak Road, Kowloon.
 - Hip Yick Co., Ltd. 1956 Jinport/Export, Manufacturers, 806-7 Man Yee Building, Hong Kong.
 - tives, 10-12 Wyndham St., 6th fl., Hong Kong.
 - Hirzoka & Co. (H.K.) Ltd. ., 1965 Import/Export, 1702 Hang Chong Building, Hong Kong.
 - Hockings Trading Co. 1963 Import/Export, Manufacturers' Representatives, Buying Agents, Rm. M-2, Ivy House, 18-20 Wyndham St., Hong Kong.
 - Hoechst Chemical Products, Ltd. .. 1961 Importers 408-412 Chartered Bank Bldg. Hong Kong.
 - Hong Kong.
 - Holms Trading Co., The 1964 Import/Export, 633 Union House, Hong Kong.
 - Hongkong Aircraft Engineering Co., Ltd. .. 1956 Overhaul, repair and servicing of aircraft, Kai Tak Airport, Kowloon.
 - Hongkong Canton Export Co., Ltd. 1933 Import/Export, Insurance, Shipping and Manufacturers' Representatives, 1801-3 Hang Seng Bank Bldg., Hong Kong.
 - Hongkong Carpet Manufacturers, Ltd. ., 1962 Manufacturers, 34 St. George's Bldg., Hong Kong.
 - Hong Kong Chiap Hua Manufactory Co. Fung House, 9th floor, Hong Kong.
 - Hong Kong & China Gas Co., Ltd. 1896 Public Utility, Gloucester Building, 2nd floor, Hong Kong.
 - Hongkong Chinese Bank, Ltd., The 1962 8 Duddell Street, Hong Kong.
 - Hongkong Daimarn Dept. Store Co., Ltd. 1963 Department Store, Paterson Street, Causeway Bay, Hong Kong.
 - Hongkung Development Corputation 1955 General Exporters, 507 Man Yee Building, Hong Kong.

- Hong Kong Electric Co., Ltd. The ... 1909 Public Utility, Electric House, Ice House Street, Hong Kong.
- Hongkong Enamelware Factory, Ltd. . . . 1955 Exporters, Manufacturers, 413 Alexandra House, Hong Kong.
- Hong Kong Export Co. 1963 Import/Export, 401 Li Po Chun Chambers, Hong Kong.
- Hongkong Export Lines, Ltd. 1963 Shipping Agents, 800 Chartered Bank Bldg., Hong Kong.
- Hong Kong Flour Mills Ltd. 1955 Exporters Millers, 1419-22 Union House, Hong Kong.
- Hongkong Foreign Manufactory 1962 Import/Export, 36-38 Wyndham Street, 5th floor, Hong Kong.
- Hong Kong Glove Manufacturing Co., Ltd. 1957 Exporters, Manufacturers, 703-4 Regent House, Hong Kong.
- Hong Kong Hotels Association 1964 Hoteliers, 16/17 Chungking Arcade, 1st floor, Nathan Road, Kowloon.
- Hongkong Industrial Co., Ltd. The ., ., 1960 Engineers, Manufacturers, 1238/9 Union House, Hong Kong.
- Hongkong Industrial Development Co. .. 1960 Import/Export, Commission Agents, 811 Yu To Sang Bldg., Hong Kong.
- Hongleong & Kowloon Wharf & Godown Co., Ltd., The 1903 Tsimshatsui, Kowloon.
- Hong Kong Land Investment & Agency Co., Ltd., The 1903 Gloucester Building, 1st Aoor, Hong Kong.
- Hongkong Manufacturing Co. Ltd. 1963 General Import/Export, 831-2 Man Yee Bldg., Hong Kong.
- Hongkong Match Factory, Ltd. 1941 Manufacturers, 309 Bank of East Asia Bldg., Hong Kong.
- Hong Kong Mercantile Co. 1953 Exporters, 31 Wing Fung St., Hong Kong.
- Hongkong Mercantile Corporation 1963 Import/Export, 1505A Cheong K. Building, Hong Kong.
- Hongkong Merchandise Corporation 1964 Import/Export, 804 Hing Wai Building, Hong Kong.
- Hongkong Oriental Corporation 1964 Import/Export, 405 C.M.A. Building, 64-65, Connaught Road Central, Hong Kong.

Hongkong Overseas Traders 1964 Import/Export, Hanchung Mansion, 5th floor, Kowloon.

- Hong Kong Overseas Trading Co. 1964 Import/Export, Manufacturers' Representatives, 729 Li Po Chun Chambers, Hong Kong.
- Hong Kong Pacific Co. 1959 Exporters, Manufacturers, 902 Ka Wah Baok Bldg., Hong Kong.
- Hongkong Pacific Trading Co., Ltd. .. . 1955 Import/Export, Manufacturers' Representatives, 128-130 Bonham Strand, East, 1st floor, Hong Kong.
- Hong Kong Plastic Manufactory 1963 Exporters, Manufacturers, 6, Wing Hong Street, Castle Peak Road, Kowloon.
- Hong Kong Products Trading Co. 1957 Exporters, 801 Cheong Hing Bldg., Kowloon.
- Hongkong Property Owners Association .. 1939 c/o Hong Nin Savings Bank Ltd., 2nd floor, 186 Des Voeux Road, C., Hong Kong.
- Hong Kong Rattan Ltd. 1964 Exporters, Manufacturers, 20A Carnarvon Road, 1st floor, Kowloon.
- Hongkong Realty & Trust Co., Ltd. 1948 Property Owners, Financiers Union House, 14th floor, Hong Kong.
- Hongkong Rope Manufacturing Co., Ltd. .. 1900 Manufacturers, 1208 Union House, Hong Kong.
- Hong Kong Rubber Manufactory, Ltd. 1938 Manufacturers, 10-14 Hing Yip St., Grd. floor, Kun Tong, Kowloon.
- Hongkong & Shanghai Hotels Ltd., The .. 1921 Lane, Crawford House, Hong Kong.
- Hong Kong & Shanghai Lace Co. (Kwong Kee) 1964 Import/Export, Manufacturers, 8 Wyndham Street, Hong Kong.
- Hong Kong Spinners, Ltd. 1954 Cotton Spinners, 1003 Alexandra House, Hong Kong.
- Hong Kong Telephone Co., Ltd. 1904 Public Utility, Lane, Crawford House, Hong Kong.
- Hong Kong Textiles (Export) Co. 1964 Import/Export, 703 Wing Ting Bldg., Hong Kong.
- Hong Kong Tramways, Ltd. 1915 Sharp Street, East, Hong Kong.
- Hongkong Transportation Co., Ltd. . . . 1930 Import/Export, Ocean Towing, Tug and Lighter Owners, 407/410 Marina House, Hong Kong.
- Hong Kong Union Embroidery Co. Ltd. . 1955 Exporters, Manufacturers, Tonley Industrial Building, 9th floor, Cheung Sha Wan Road, Kowloon.

- Hongkong & Whampoa Dock Co., Ltd. .. 1895 Kowloon Docks, Hunghom, Kowloon.
- Hongkong World Export Co. 1964 Import/Export, 42 Wyndham Street, 4th floor, Hong Kong.
- Hong Kong & Yaumati Ferry Co., Ltd. The 1946 144-8 Des Voeux Road, C., 1st floor, Hong Kong.

- Hop Hing Loong Co. 1951 Import/Export, 225 Wing Lok Street, West, Hong Kong.
- Hop Shing Hong Trading Co. 1964 Import/Export, 151 Queen's Road Central, 3rd floor, Hong Kong.
- Horn Trading Co., Ltd 1957 Import/Export, Manufacturers' Representatives, Rutton Building, Hong Kong,

- How Sang Linen Co., Ltd. 1950 Manufacturers, 30-32 Wyndham Street, Hong Kong.
- Hua Tong Trading Co., Ltd. 1956 Import/Export, 48 Connaught Road, Central, 1st floor, Hong Kong.
- Huls Far East Co., Ltd. 1959 General Import/Export, 1909 Union House, Hong Kong.

- Humphreys Estate & Finance Co., Ltd 1940 Real Estate, 1901-2 Union House, Hong Kong.

- Hunt, William & Co. (International) Inc. 1946 General Import/Export, Manufacturers' Representatives, 316 Hongkong Bank Bldg., Hong Kong.
- Hutchison, John D. & Co., Ltd. 1903 General Import/Export, Union, House, 11th floor, Hong Kong.
- I-Feng Enamelling Co. (H.K.) Ltd. ... 1960 Manufacturers, Chungking Mansion, A1, 3rd floor, 40 Nathan Road, Kowloon.
- Imperial Chemical Industries (China) Ltd. 1919 Agents, Distributors, Union House, 16th floor, Hong Kong.

- Indo-China Steam Navigation Co., Ltd. .. 1921 Shipowners, Jardine House, Hong Kong.
- Indo China Trading Co., Ltd. 1946 Import/Export, Manufacturers' Representatives, 407 Alexandra House, Hong Kong.

- International Beverages Co., Ltd. 1956 Bottlers, Distributors, 603-7 Edinburgh House, Hong Kong.

- International Electrical Supply Co. 1963 Import/Export, Manufacturers' Representatives. 211 Wing Lok Street, 2nd floor, Hong Kong.
- International Import & Export Co. 1955 General Import/Export, 504 Commercial House, Hong Kong.
- International Marketing Exchange, Ltd. ,, 1937 Import/Export, 708 Union House, Hong Kong.
- International Merchandising Ltd. ., ., 1946 Import/Export Manufacturers' Representatives, Commission Agents 210-2 China Building, Hong Kong.
- International Service Corporation, Ltd. .. 1961 Import/Export, Manufacturers, 64 Castle Peak Road, Kowloon.
- International Transistor Corp. (H.K.) Ltd. 1963 Import/Export. Manufacturers, 204 Hongkong Bank Bldg., Hong Kong.
- Interocean Mercantile Corp. 1952 Import/Export, 1003 Hing Wai Building, Hong Kong.

- Island Navigation Corporation, Ltd. ..., 1963 Shipping Agents, 802 Chartered Bank Bldg., Hong Kong.
- Jacks, William & Co., (Hong Kong) Ltd. 1948 Engineers, General Merchants, 1811-1815 Union House, Hong Kong.
- Jackson Mercantile Trading Co. 1951 Import/Export, 1003 Commercial House, Hong Kong.
- Jackson Trading Co., Ltd. 1951 Import/Export, 1107 Central Building, Hong Kong.
- Jacobson van den Berg (Hongkong) Ltd. .. 1949 General Import/Export, 409-412 Edinburgh House. Hong Kong.
- Jaekel, A. & Co. (H.K.) Ltd. .. ., 1964 Import/Export, 704 5 Fu House, Hong Kong.
- Jan Sin Mee Garments Mfg. Co. 1963 Exporters, Manufacturers, 104 6 Bedford Road, Top Floor, Kowloon.
- 22 Pedder Street, Hong Kong. Jardine, Matheson & Co., Ltd. 1861 lardine House, Pedder Street, Hong Kong, Jason Industrial Co., Ltd. 1960 Import/Export, Manufacturers, Cheong Wah Fty Bldg., 4th floor, Tokwawan Road, Kowloon. Hong Kong. China Building, Hong Kong, Jhaveri, H.A. & Co. (H.K.) Ltd. 1953 Import/Export, Commission Agents, 21 Wyndham Street, 1st floor, Hong Kong, Import/Export, 306 Kwong On Bank Bldg., flong Kong Jih IIsin Trading Co. 1963 Import/Exports, 901 Liu Chong Hing Bank Bldg., Hong Kong. Johnson, Stokes & Master 1895 Solicitors, Notaries, Hongkong Bank Bldg., 4th floor, Hong Kong. Johnsons & Co. 1963 Exporters, Manufacturers, 44 Lock Road, Grd. floor, Kowloon. Joseph & Co. .. 1950 Import/Export, 604-607 Liu Chong Hing Bank Bldg., Hong Kong. Village, Castle Peak Road, Kowloon, Building, Hong Kong. Kader Industrial Co., Ltd. 1948 Import/Export, Manufacturers, I.L. 6904 King's Road, North Point, Hong Kong. Kadoorie, Sir Elly & Sons 1940 Industrial Financiers, St. George's Building, Hong Kong. Kai Fook Company 1965 Import/Export, 12 Lee Yuen Street East, 2nd floor, Hong Kong. .. 1953 Kai It Battery Factory, Ltd. Manufacturers, 905 On Lok Yuen Bidg., Hong Kong. tives, 802 Bank of East Asia Bldg., Hong Kong. Kailey, H.G. & Co., Ltd. 1950 Import/Export, Manufacturers' Representatives, 16 Stanley Street, Hong Kong.

Tardine Engineering Corporation, Ltd. 1922

- Kam Lee Drawn Work Co. 1958 Exporters, Munufacturers, 7 On Hing Terrace, 1st floor, Hong Kong.
- Kam San Knitting Factory Ltd. 1962 Exporters, Minufacturers, Wui Wa Factory Bldg., 5th Roor, Kowloon.

- Karanjia, C.M. & Co. 1938 Import/Export, ~52 Wyndhaan Street, Hong Kong.
- Kays Impex Corporation (H.K.) Ltd. ..., 1961 Import/Export, 40-42 Wyndham Street, Hong Kong.

- Keller, Ed. A. & Co., Ltd. 1920 Import/Export, Edinburgh House, 2nd floor, Hong Kong.
- Kelly Bros. Mfg. Co., Ltd. 1946 Manufacturers, 786-8 Cheung Sha Wan Road, Kowloon.
- Kelly International Corporation 1957 Import/Export, Manufacturers' Agents, 1102-1103 Cheong K. Building, 84-86 Des Voeux Road, C., Hong Kong.
- Kewalram, G. & Sons (H.K.) Ltd. 1965 Import/Export, 30-32 Wyndham Street, 5th floor, Hong Kong.

- Kian Gwan Co. (China) Ltd. 1940 Import/Export, Manufacturers' Representatives, 310 Hongkong Bank Bldg., Hong Kong.
- Kie Fung Hong 1956 Import/Export, 606 Hing Wai Buildiug, Hong Kong.
- Kien Yuen Trading Co. 1962 Import/Export, 606A Li Po Chun Chambers, Hong Kong.
- Kimatrai, B.D. & Co., Ltd. 1955 Import/Export, 101 Mohan's House, Hong Kong.

- Kin Fung Hong 1960 Import/Export, Manufacturers' Representatives, 179 Wing Lok Street, West, Hong Kong.

- Kin Wah Pens Factory 1957 Import/Export, Manufacturers, 241 Queen's Road, C., Hong Kong.

- Kirpalani, M. (H.K.) Ltd. 1955 Import/Export, 22 Hollywood Road, 2nd floor, Hong Kong.
- Kishinchand Chellaram (1954) Ltd. .. . 1940 Import/Export 537-9 Alexandra House, Hong Kong.
- Kiu Foong Enamel Factory (Hongkong) Ltd. 1955 Exporters, Manufacturers, Pak On Bldg., 1st floor, Kowloon.

- Kong Wing Company 1964 Import/Export, Manufacturers, 315 Man Yee Bldg., Hong Kong.
- Koo Yuen Hong Ltd. 1951 Import/Export, Manufacturers' Representatives, 204 Victory House, Hong Kong.

- Kowloon Enamelware Factory, Ltd. ..., 1957 Exporters, Manufacturers, 106 Queen's Road, C., 2nd floor, Hong Kong.

- Kowluon Textile Industries Ltd. 1950 Cotton Spinners and Weavers, 1201 Chartered Bank Bldg., Hong Kong.
- Krips International 1961 Import/Export, Manufacturers' Representa tives, Mohan's House, 5th floor, Hong Kong.
- Kuang Ming Flashlight Bulb Mfg. Co., Ltd. 1955 Exporters, Manufacturers, Cheong Wah Fty. Bldg., 5th floor, Kowloon.

- Kung Shing & Co., Ltd. 1960 General Import/Export, Grand Building, 11th floor, Hong Kong.

- Kwong Cheong Seng 1963 Import/Export, 51 Bonham Strand, West, Hong Kong.
- Kwong Fat Yuen Hong 1946 Import/Export, 31-F Wyndham Street, Hong Kong.
- Kwong Hop & Co. ... 1948 General Import/Export, 404 Wing On Life Bldg., Hong Kong.
- Kwong Loong Tai Co., Ltd. 1955 Manufacturers, 94-8, Larch Street, Kowloon.

- Kwong Tai Cheong 1962 Dealers in Rattanware, 60 Granville Road, Kowloon.

- L. M. N. Corporation 1946 Exporters, 402 Victory House, Hong Kong.

- Lai Wo Hong Import & Export Co. . . . 1963 Import/Export, Manufacturers, Commission Agents, 1204 Regent House, Hong Kong.

Lane, Crawford, Ltd. 1903 General Import/Export, Lane, Crawford House, Hong Kong.

Lap Heng Co., Ltd. .. 1948 Import/Export, Marina House, 5th floor, Hong Kong.

Lea Hin Co. Ltd. 1957 Import/Export, Manufacturers' Representatives. 32 O'Brien Road, Hong Kong.

Import/Export, 907 Bank of East Asia Bldg., Hong Kong.

Lee On & Co. .. 1963 Import/Export, Manufacturers' Representatives, 162 Wing Lok Street, West, Hong Kong.

- Lee, S. W. & Co., Ltd. 1946 Real Estate Agents, 623-627 Central Bldg., Hong Kong.

- Li Chung Sang Enterprises, Ltd. 1963 Import/Export, Manufacturers' Representatives, 304A Princess Building, Kowloon.
- Li & Fung Ld. 1938 Import/Export, Manufacturers, Fung House, Hong Kong.
- Liddell Bros. & Co. (Hong Kong) Ltd. .. 1946 Import/Export, Union House, 11th floor, Hong Kong.
- Lien Fa Loong Plastic Factory 1962 Exporters, Manufacturers, 1307 Liu Chong Hing Bank Bldg., Hong Kong.
- Lim Teck Lee (Hongkong) Ltd. 1961 Import/Export, Manufacturers' Agents, Hongkong Metropolitan Bank Bldg., 3rd floor, Hong Kong.
- Lincoln & Co. (HK) Ltd. 1964 Import/Export, 743 Union House, Hong Kong.
- Ling Nam Hardware Mfg. Co., Ltd., The 1946 Exporters, Manufacturers, 67-77 Ha Heung Road, Kowloon.
- Lip Hong Silk Mills Co., Ltd 1960 Import/Export, Manufacturers, 42 Bonham Strand, East, 1st floor, Hong Kong.
- Lobo, P. J. & Co. Ltd. 1946 General Import/Export, Alexandra House, Hong Kong.
- Local Property & Printing Co., Ltd. ... 1946 Property and Printing, 13 Duddell Street, Hong Kong.
- Lombard Insurance Co., Ltd. 1895 Insurance, Jardine House, Pedder Street, Hong Kong.

- Longmans, Green (Far East) Ltd. . . , 1958 Publishers, 443 Lockhart Road, Hong Kong.
- Lowe, Bingham & Matthews, 1907 Chartered Accountants, Alexandra House, 7th floor, Hong Kong.
- Loxley, W. R. & Co., Ltd. .. 1903 Import/Export, Shipping and Insurance Agents, Jardine House, 11th floor, Hong Kong.
- Loyal Textile Commodities Co. 1961 Import/Export, 35 Shui Hing Bldg., Hong Kong.
- Luang Kiu Co., Ltd. 1959 General Import/Export, 95 Des Voeux Road, 1st floor, Hong Kong.
- Lucky Enamelware Factory, Ltd. 1954 Manufacturers, 142 Pau Chung Street, Kowloon.
- Lucky Industrial Co. Ltd. 1965 Exporters, Manufacturers, 13-15 Gordon Road, 2nd Aoor, Causeway Bay, Hong Kong.
- Luen Hing Cheung 1960 General Import/Export, 69 Jervois Street, 1st floor, Hong Kong.
- Luen Hing Fat, Ltd. 1961 Import/Export, 131 Des Voeux Road, West, Hong Kong.
- Lune Hing Cheong Co., Ltd. 1955 General Import/Export, 33 Des Voeux Road, West, Grd. floor, Hong Kong.
- Lung Mei Company Ltd. 1964 Exporters, Manufacturers, 31 San Shan Road, Grd. floor, Kowloon.
- Luxmi Export Import Co. 1955 Import/Export, 5 Hollywood Road, Grd. Aoor, Hong Kong.

- Macao Electric Lighting Co., Ltd. ... 1922 Public Utility, 11 Largo do Senado, Macao.

- Magnificent Dragon & Co., Ltd. ., ., 1964 General Import/Export, 163-A Sai Yeung Choi Street, Grd. floor, Kowloon.
- Maidstone Trading Co., Ltd. 1960 Import/Export, 401-2 Regent House. Hong Kong.

- Mak, W. S. & Sons, Ltd. 1946 Import/Export, 204 Holland House, Hong Kong.
- Man Cheong Garment Factory 1962 Manufacturers, 76 Fuk Wa Street, Kowloon.
- Man Chong Rattan Co. (Hongkong) Ltd. 1949 Import/Export, Manufacturers, 802 Central Building, Hong Kong.

- Mandarin Textiles, Ltd. 1952 Manufacturers, Dynasty Building, 60 To Kwa Wan Road, Kowloon.
- Manhattan Garments, Ltd. 1959 Manufacturers. 1059-61 Tung Chau Street, Kowloon.
- Manners Trading, Ltd. 1954 Import/Export, Union House, 17th floor, Hong Kong.
- Manning, E. & Co., Ltd. 1946 hnport/Export, 1026-7 Union House, Hong Kong.
- Manufacturers Life Insurance Co., The 1946 1702 Union House, Hong Kong.
- Manufacturers United Trading Co. 1946 Import/Export, 306 China Building, Hong Kong.
- Manwear Manufacturing Co. 1960 Import/Export, Manufacturers, 216-8 Des Voeux Road, C., Hong Kong.

Mar Fan, Charles & Co. 1950 Certified Accountants, Chartered Secretaties, 107-10 No. 9 Ice House Street, Hong Kong.

- Marconi International Marine Co., Ltd., The 1925 Manufacturers, North Point Wharves Ltd., Office Block, 3rd floor, North Point Road, Hong Kong.
- Mark, V. International Ltd. 1960 Import/Export, Purchasing Agents, 97 Chatham Road, Kowloon.
- Marklin Advertising, Ltd. 1960 Advertising Agency, 1101 Shell House, Hong Kong.
- Marlene (Hong Kong) Ltd. 1959 Import/Export, Manufacturers, 813 Shaws Building, Kowloon.
- Marsman Hongkong China, Ltd. 1939 Contractors, Mining, Quarrying and Industrial Engineers, 202 Hongkong Bank Bildg., Hong Kong.
- Martin & Co. .. 1938 Accounting, Auditing, 603 Chartered Bank Bldg., Hong Kong.
- Master, K. & Co., Ltd. 1962 Import/Export, 506 Wellington House, Hong Kong.

- May Lai Wah Plastic & Jewellery Fty. .. 1963 Import/Export, Manufacturers, 198 Wing Lok Street, 3rd floor, Hong Kong.
- Mee Tak Co., Ltd. 1946 Import/Export, 29 Jervois Street, Hong Kong.
- Meena International (HK) Ltd. 1963 Import/Export, 42-A Hollywood Road, 3rd floor, Hong Kong.
- Meiken Trading Co., Ltd. 1960 Import/Export, 501 Li Po Chun Chumbers, Hong Kong.
- Melchers & Co. 1869 Import/Export, 1201-4 Takshing House, Hong Kong.
- Mercantile Agency (HK), The 1962 Import/Export, Manufacturers' Representatives, 809 Yu To Sang Bldg., Hong Kong.

- Mercantile Bank, Ltd. 1861 7 Queen's Road, C., Hong Kong.
- Merck Sharp & Dohme (Asia) Ltd. ..., 1960 Pharmaceuticuls and Chemicals, 1201-3 Man Yee Bldg., Hong Kong.
- Messageries Maritimes, Cie des 1863 Shipping, Union House, Grd. floor, Hong Kong.
- Metal & Textile (Metex) Traders, Ltd. .. 1962 Import/Export, 1105-1107 Liu Chong Hing Bank Bldg., Hong Kong.
- Meyer Manufacturing Co., Ltd. 1956 Manufacturers, 55-61 Kowloon City Road, Kowloon.
- Ming Ming Trading Co. 1951 Import/Export, 1303 Takshing House, Hong Kong.
- Ming Wah Electric Bulbs Fty. 1957 Manufacturers, 11 Fa Yuen Street, 2nd floor, Kowloon.
- Minnesota (3M) Far East Ltd. 1962 Manufacturers, Luk Hoi Tong Bldg., 7th floor, Hong Kong.
- Mitsubishi Shoji Kaisha Ltd. 1957 General Import/Export, 1213 Central Building, Hong Kong.
- Mitsui & Co., Ltd. 1960 Import/Export, 401-3 Takshing House, Hong Kong.
- Mitsui O.S.K. Lines, Ltd. 1964 Shipowners/Agents, Hang Seng Bank Bldg., 13th floor, Hong Kong.
- Mobil Oil Hong Kong Ltd. 1903 Hongkong Bank Bldg., Hong Kong.

- Moh Heng Enterprising Co. 1963 Import/Export, 503 Hing Wai Bldg., Hong Kong.
- Mollers' (Hongkong) Ltd. 1946 Shipping Agents, Chartering, Brokers, 736 Union House, Hong Kong.
- Monotype Corp. (Far East) Ltd., The .. 1959 Import and Servicing 'Monotype' Machines, 307-9 Marina House, Hong Kong.
- Morgan, Charles, Lendrum Ltd. 1947 Paper Merchants and Printing Machinery suppliers, 307-9 Marina House, Hong Kong.
- Morton, Charles Bros. & Co. 1946 General Importers, 605 China Building, Hong Kong.

- Muller & Phipps (China) Ltd. 1959 Manufacturers' Representatives, 1139 Alexandra House, Hong Kong.
- Murjani Brothers 1964 Import/Export, 20 Hollywood Road, Grd. floor, Hong Kong.
- Murjani Textiles & Agencies, Ltd. 1953 Import/Export, Manufacturers, 52 Wing Kwong Street, Kowloon.
- Mutual Mining & Trading Co. 1946 Import/Export, Mining, 708-10 Holland House, Hong Kong.
- Myer & Co. (Hong Kong) Ltd. 1964 General Import/Export, 1307 Takshing House, Hong Kong.

- Nam Sing Trading Co. Ltd. 1963 import/Export, 15 On Lan Street, 1st floor, Hong Kong.
- Nau Feng Enamel Factory (H.K.) Ltd. .. 1962 Exporters, Manufacturers, 611 Edinburgh House, Hong Kong.
- Nanshing Color & Chemical Co., Ltd. .. 1962 Import/Export, 1208 Liu Chong Hing Bank Bldg., Hong Kong.
- Nanyang Cotton Mill Ltd. 1950 Manufacturers, 1830 Union House, Hong Kong.
- Nash & Dymock Ltd. 1963 Import/Export, Sutherland House, Hong Kong.
- Nathan Rattan Furniture Co. 1963 Exporters, Manufacturers, 28 Mody Road, Ground Floor, Kowloon.
- National Cash Register Co. (H.K.) Ltd. .. 1948 Office Equipment Merchants, 99 King's Road, North Point, Hong Kong.

- "Neko" (Hong Kong) Ltd. 1963 Import/Export, 704 Great China House, Hong Kong.
- Nestle's Products (Hong Kong) Ltd. ... 1911 Importers, Distributors, 401/6 Marina House, Hong Kong.
- Netherland Selling Organisation, Ltd. .. 1947 Import/Export, United Chinese Bank Bldg., 9th floor, Hong Kong.
- Netherlands Trading Society 1915 Bankers, 9 Queen's Road, C., Hong Kong.
- New China Enamelware Co, (H.K.) Ltd. .. 1955 Manufacturers, 406 Hongkong Bank Bldg., Mongkok, Kowloon.
- New China Enterprises Co., Ltd. 1947 Import/Export, 48 Ko Shing Street, Hong Kong.

- New Zealand Insurance Co., Ltd. ... 1947 Insurance, 14-16 Pedder Street, 2nd floor, Hong Kong.

- Ngai Cheong Shirts Mfg, Co. 1948 Import/Export, Manufacturers, 44A Lyndhurst Terrace, Hong Kong.
- Nippon Yusen Kaisha. Hong Kong Branch 1963 Shipping, P. & O. Building, 9th floor, Hong Kong.
- Nissho Co. Ltd., Hong Kong Branch .. 1964 Import/Export, 1131 Central Building, Hong Kong.

- Oceanic Lloyd Limited 1963 Shipping Agents, 206 Shell House, Hong Kong,
- Olin Mathieson Far East Ltd. 1960 General Import/Export, Shell House, 10th floor, Hong Kong.

Oliver & Co., (H.K.) Ltd. 1952 Import/Export, Manufacturers' Representatives, 209 Alexandra House, Hong Kong.

- Olympia Products (Export) Corporation .. 1963 Exporters, Room 405, 37 Queen's Road, Central, Hong Kong.
- Omega Metal Manufacturing Co., Ltd .. 1962 Manufacturers, 16 Chun Tin Street, Kowloon.
- Omega Trading Corporation 1961 Exporters, Han Chung Mansion. 10th floor, Kowloon,
- On Lok Yuen Co. Ltd. 1964 Manufacturers, 27A Des Voeux Road, C., Hong Kong.
- Onward Industrial Co. (1964) 1963 Import/Export, Manufacturers' Representatives, 1002 Shui Hing House, Kowloon.
- On Wing & Co., Ltd. 1960 Import/Export, 1121 Central Building, Hong Kong.
- Orient Buyers Ltd. 1963 Import/Export, 4B Princess Court Bldg., Kowloon.
- Oriental American Agencies 1951 Import/Export, Commission Agents, China Building, 6th floor, Hong Kong.
- Oriental Pacific (Import & Export) Ltd. .. 1963 General Exporters, 931-5 Man Yee Bldg., Hong Kong.
- Oriental Pacific Mills, Ltd. 1960 Exporters, Manufacturers, 933-5 Man Yee Building, Hong Kong.
- Oriental Producers Exporting Corporation .. 1957 Exporters, Manufacturers, 41-42 Henry House, Hong Kong.
- Oriental Products & Trading Co. . . . 1950 Exporters, Manufacturers, 43 Caine Road, Hong Kong.

- Oriental Syndicate Ltd., The 1958 Financiers, General Merchants, 1031 Man Yee Bldg., Hong Kong.
- Oriental United Co., Ltd. 1954 Import/Export, 618-620 Marina House, Hong Kong.
- Oriental World Trading Co. Ltd. ... 1964 Import/Export, Commission Agents, Room 503, 24-25 Connaught Road, C., Hong Kong.

Overseas Export & Import Co. 1947 Import/Export, 19 Wyndham Street, Hong Kong.

- Overseas Textiles Ltd. 1958 Cotton Spinners and Weavers, 1401-2 Takshing House, Hong Kong.
- Overseas United Trading Co. 1961 Import/Export, 166 Wing Lok Street, W., 1st Aoor, Hong Kong.
- Pacific Far East Line, Inc. 1963 Shipowners, 616 Union House, Hong Kong.
- Pak Wo Cheung Co., Ltd. 1955 Import/Export, 134 Bonham Strand, East, 4th floor, Hong Kong.
- Pakistan Hong Kong Trading Co. Ltd. .. 1964 Import/Export, Suite D-4, 4th floor, Chung king Mansions, Nathan Road, Kowloon.
- Palmer & Turner 1946 Architects and Civil Engineers, Hongkong Bank Bldg., Hong Kong.
- Pan American World Airways 1959 Alexandra House, Hong Kong.
- Pao Hsing Cotton Mill Co., Ltd. 1952 Cotton Spinners and Weavers, 51-3 Printing House, Hong Kong.
- Parekh, K. P. & Sons 1964 Import/Export, 63 Wyndham Street, Grd. floor, Hong Kong.
- Parke Davis International Ltd. ..., ... 1962 Import/Export, 146 Jardine House, Hong Kong.

- Paulsen & Bayes-Davy, Ltd. 1955 Marine Surveyors, Consultants, 404.6 Alexandra House, Hong Kong,

- Peat, Marwick, Mitchell & Co. 1946 Chartered Accountants, 801 Alexandra House, Hong Kong.
- Perfect Bike & Hardware Supply Co. .. 1964 General Import/Export, 401 Ivy House, Wyndham Street, Hong Kong.

Perfecto Mercantile Corp. Ltd. 1964 Import/Export, 508 Hing Fat House, Hong Kong.

- Polex Products Co., Ltd. 1962 Exporters, Manufacturers, 202 Hing Wai Building, Hong Kong.
- Po Huat & Co. 1963 Import/Export, 99 Connaught Road, West, 2nd floor, Hong Kong.
- Po Shing Shoe Co., Ltd. 1959 Manufacturers, 231-247 Un Chau Street, Kowloon.
- Pordes, Frederick & Co., Ltd. .. ., .. 1951 Import/Export, 209-10 Gloucester Building, Hong Kong.

- Pressure Piling Co., (Hong Kong) Ltd. .. 1959 Piling Contractors and Foundation Specialists, Union House, 12th floor, Hong Kong.

- Prosperous Manufacturing Corporation 1964 Import/Export, Manufacturers, 1402 Cheung Kee Bldg., Des Voeux Road, C., H.K.

- Radhakrishin & Sous Import/Exporr, Commission Agents, 35 Wyndham Street, 1st floor, Hong Kong.
- Rank Overseas Film Distributors Ltd. .. . 1962 Film Distributors, 201 Holland House, Hong Kong.

- Reiss, Bradley & Co., Ltd. 1936 Import/Export, Manufacturers' Agents, 608-614 Union House, Hong Kong.

Rhima Dyes & Chemical Co., Ltd. 1951 Importers, 1913 Union House, Hong Kong.

- Rising Sun Company 1964 Exporters, 45-6, Haiphong Road, Ist floor, Kowloon.
- Robertson, Wilson & Co., Ltd. 1913 General Merchauts, Manufacturers' Representatives, Union House, 11th floor, Hong Kong.

- Royal Insurance Co., Ltd. 1917 904 Chartered Bank Eldg., Hong Kong.

- Ruttonjee, H. & Son, Ltd. 1946 Dina House, 1st floor, Hong Kong.
- Saalheimer, A. (Far East) Ltd. 1964 Exporters, P. & O. Bldg., 8th floor, Hong Kong.
- Sales, A. de O. & Co., Ltd. 1955 Exporters, Alexandra House, Hong Kong.

- San Miguel Brewery Hongkong, Ltd. 1933 Brewery, 95 Jardine House, Hong Kong.
- Sanda Co., Ltd. .. 1962 Import/Export, 1308 Liw Chong Hing Bank Bildg., Hong Kong.

- Sanyei Corporation Hungkong, Ltd. 1962 Import/Export, 83-85 Chatham Road, 1st and 2nd Aoors, Kowloon.
- Sarson Traders 1959 Import/Export, 1622 Central Building, Hong Kong.
- Sassoon, E.D., Banking Co., Ltd. 1936 Holland House. Hong Kong.
- Schafer Enterprises (Australasia) Ltd. . . 1964 Exporters, Manufacturers, 701 Alexandra House, Hong Kong.
- Scientific Service Co., Ltd. 1957 Import/Export, Pleasure Craft Manufacturers, 447-50 Alexandra House, Hong Kong.

- Sea Express Lines, Ltd. 1963 Shipping, North Point Wharves, Office Block 1st floor, Hong Kong.
- Sears, Roebnek Overseas Inc. 1959 Exporters, 310 Hongkong Bank Bldg., Mongkok, Kowloon.
- Secure Traders Ltd. 1963 Import/Export, 132-34 Bonham Strand East, Hong Kong.

- Shell Company of Hong Kong Ltd., The .. 1908 24.8 Queen's Road, C., Hong Kong.
- Shell Electric Mfg., Co. 1960 Manufacturers, 14 Lin Fa Kung Street, West, Hong Kong.
- Sheng Hsi Foo & Co. 1964 Import/Export, 27 Gilman Bazaar, Ground floor, Hong Kong.
- Shewan Tomes (Traders) Ltd. 1903 Import/Export, Union House, 12th floor, Hong Kong.

- Shree Blarat Trading Co. 1959 Import/Export, 40 Wyndham St., 5th floor, Hong Kong.

- Shui Hing Co., Ltd., The 1960 Department Store, Shui Hing Building, Hong Kong.
- Shun Cheong S.N. Co. Ltd. 1965 Shipping, 24 Connaught Road West, 1st floor, Hong Kong.
- Shun Hing Electronic Trading Co. Ltd. .. 1962 Import/Export, 602 Central Building, Hong Kong.
- Siber Hegner & Co. (H.K.), Ltd. 1947 Import/Export, Chattered Bank' Bldg., 10th floor, Hong Kong.
- Siemssen & Co. (Hong Kong) Ltd. .. , 1959 Import/Export, Engineering, 6 Queen's Road, C., Hong Kong.

- Sino-American Trade Advancement Co. .. 1952 Import/Export, Shipping, 524 Central Building, Hong Kong.
- Sino-British (Hong Kong) Ltd. 1947 Import/Export, Roofing and Tiling Specialists, 811 813 Edinburgh House, Hong Kong.
- Sino-Thai Trading Co. 1962 Import/Export, 68 Connaught Road, West, Hong Kong.
- Smart Shirts Manufacturers Ltd. , 1959 Manufacturers, 705 Commercial House, Hong Kong.
- Soco Textiles (Hong Kong) Ltd. 1959 import/Export, Cotton Spinners, 1007-9, 37 Queen's Road, C., Hong Kong.
- somerville, W.A. & Co., Ltd. 1964 Import/Export, 1101 Takshing House, Hong Kong.

- Sony Corporation of Hongkong Ltd. . . . 1960 Manufacturers, 20 St. George's Building, 1st floor, Hong Kong.
- South British Insurance Co., Ltd., The .. 1917 Fire, Marine and Accident Insurance, 1819 Union House, Hong Kong.
- South China Mercantile Co., Ltd, ... 1961 Import/Export, Manufacturers' Representatives, 512 China Building, Hong Kong.
- South China Morning Post Ltd. ... 1955 Publishers, Morning Post Building, Hong Kong.
- South China Traders 1946 Import/Export, Manufacturers' Representatives, 9 Ice House Street, Hong Kong.
- South Sea Textile Mfg. Co., Ltd. 1958 Manufacturers, 501 Edinburgh House, Hong Kong.
- South Sea Trading Co., Ltd. 1959 Exporters, 314 China Building, Hong Kong.
- South Textiles Ltd. 1962 Manufacturers, 515 Edinburgh House, Hong Kong.

- Sprague World Trade Corporation 1961 (Eastern Branch), Manufacturers, Nan Kang Building, North Point, Hong Kong.
- Standard Knitting Factory 1962 Exporters, Manufacturers, 479 Castle Peak Road, 1st floor, Kowloon.

- Stellar Industrial & Trading Corp. . . , 1963 Import/Export, 75-77 Wyndham Street, Hong Kong.
- Stewart & Co. 1957 Solicitors and Notaries, 606 Gloucester Bldg., Hong Kong.
- Stockland & Ferguson 1959 Manufacturers' Representatives, 1942 Union House, Hong Kong.

- Sui Fung Hong 1961 Import/Export, 21 Bonham Strand, West, Hong Kong.

- Sun Co., Ltd. The 1927 Department Store, 181 Des Voeux Road, C., Hong Kong.
- Sun Fook Hing Garments Factory 1963 Import/Export, Manufacturers, 124-28 Bedford Road, Kowloon.
- Sun Fung Co., Ltd. 1948 Import/Export, Commission Agents, Jam Fair Bldg., 14th floor, Hong Kong.

- Sun Lee Co. 1955 Import/Export, 19 Ho Tung Bidg., 3rd floor, Hong Kong.
- Sun Ming & Co 1961 Manufacturers, 806 Commercial House, Hong Kong.
- Sun Shine Industrial Co. Ltd., The 1963 Import/Export, 305 Great China House, Hong Kong.
- Sun Wah Ornaments Manufactory 1964 Manufacturers, 13-15 Gordon Road, 2nd floor, Causeway Bay, Hong Kong.
- Sunlight Trading Co. 1950 General Import/Export, 428 Li Po Chun Chambers, Hong Kong.

- Swatow Drawn Work Co., Ltd. 1938 General Import/Export, United Chinese Bank Bldg., 10th floor, Hong Kong.
- Swedish Trading Co., Ltd. The 1948 Import/Export, 1513-21 Union House, Hong Kong.

Swire & Maclaine Ltd. 1946 Import/Export, Manufacturers' Representa-Textiles Unique Agency 1959 Import/Export, Commission Agents, 31E tives. Union House, Hong Kong. Wyndham Street, 2nd floor, Hong Kong, Tack Tai Yuen Co. 1961 Thai-Union Trading Co., Ltd. 1960 Import/Export, 30 Bonham Strand, West, Import/Export, 806 Takshing House, Hong Hong Kong. Kong. Tai Fung Trading Co., Ltd. 1960 Thai Wa Trading Co. 1955 Import/Export. Manufacturers, 404 Regent Import/Export, 55 Bonham Strand, West, Hong Kong. House, Hong Kong. Hong Kong. Bldg., Hong Kong. Thomas, F. M. Trading Co. 1962 Tai Hang Manufacturing Ltd. 1929 Manufacturers, 115 Windsor House, Hong Import/Export, Ka Wah Bank Bldg., Hong Kong. Kong. Thoresen & Co., Ltd. 1915 Shipping, Airline and Insurance Agents, Union House, 18th floor, Hong Kong. Hing Wai Bldg., Hong Kong. 1954 Hong Kong. floor, Kowloon. Bank Bldg., Hong Kong. Tai On Hong 1960 Import/Export, 24 Kweilin St., Grd floor, Road, Shamshuipo, Kowloon. Shamshuipo, Kowloon, Tai Wah Hong Electric Mfg. Fty. 1960 Manufacturers, 244 Hai Tan Street, Life Bldg., Hong Kong. Kowloon. Tong Seng Co. 1960 Import/Export, 336 Wang Hing Building, Taikoo Dockyard & Engineering Ltd. ... 1941 Shipbuilding, Repairing, Quarry Bay, Hong Kong. Hong Kong. Taikoo Sugar Refining Co., Ltd. The 1957 Tonley & Co., Ltd. 1948 Import/Export, Manufacturers' Representa-tives, 1304/5 Wing On Life Bldg., Hong Union House, Hong Kong. Kong. Wang Hing Building, Hong Kong. Tonwell Investment Co. (H.K.) Ltd. 1964 Tak Hing Loong 1963 Import/Export, Manufacturers, 206 Li Po Import/Export, Commission Agents, 1616 Chun Chambers, Hong Kong, Central Building, Hong Kong. Tosho Co., Ltd., Hong Kong Office, The .. 1961 Import/Export, Mirador Mansions, 12th Tangson Co., Ltd. The 1958 Import/Export, 11 Chiu Lung Street, 1st floor, Kowloon, floor, Hong Kong. Import/Export, 307 Chartered Bank Bldg., 5th floor, Hong Kong. Hong Kong, Tata, B. D. & Co., Ltd. 1949 General Import/Export, 21 Wyndham Street, 3rd floor, Hong Kong. Transocean Agencies 1960 Import/Export, Manufacturers' Representatives, 515 China Building, Hong Kong. Teh-Hu Sunfluh Co., Ltd. 1948 Import/Export, 422 Man Yee Building, Hong Kong. Import/Export, 301-2 Marina House, Hong Trans-Ocean Mercantile Corporation Kong. Teks (Hongkong) 1963 Exporters, 10 Rutton Building, Hong Kong. Transpacific Mutual (Hong Kong) Ltd. .. 1963 Tels, L.E. & Co., Trading Society 1961 Trade, Research, Development, 403 Manson General Import/Export, United Chinese Bank Bldg., 9th floor, Hong Kong. House, Kowloon. Trans-World Electronics Ltd. 1963 Manufacturers, Portland House, 8th floor, Tension & Co. 1965 Exporters, Manufacturers, 616-B Central Ma Tau Wei Road, Kowloon. Building, Hong Kong. Textile Alliance Ltd. .. ., ., .. ., 1963 Jardine House, 10th floor, Hong Kong. Road, Kowloon. Textile Corporation of Hongkong Ltd. The 1958 Spinners and Weavers, 1224-5 Union House, Hong Kong. tives, 19 Queen's Road, C., Hong Kong.

- Tsun Tsun Trading Co. .. 1946 General Import/Export, 7 Ice House Street, Hong Kong.
- Tung Cheng Peking Trading Co. 1954 Import/Export, 19A Hankow Road, Kowloon.
- Tung Fat Co. 1962 Import/Export, 715 Nathan Road, 3rd floor, Kowloon,
- Tung Ho Hong Import/Export, C.M.A. Building, 7th floor, Hong Kong.
- Tung Sheng Dyestuffs & Trading Co. . . . 1956 Import/Export, 501 Pedder Building, Hong Kong.
- Tung Tai Hong Rattanware Manufactory .. 1964 Exporters, Manufacturers, 493-4 Cheung Sha Wan Factory Bldg., No. 3, Kowloon.

- U.S. Export Corporation 1959 Import/Export, 28 Hollywood Road, 5th floor, Hong Kong.
- Ultra Pacific Trading Co. .. 1948 Import/Export, Manufacturers' Representarives, 105-6 Holland House, Hong Kong.
- Unination Trading Co., Ltd., The ... 1947 Import/Export, American Internation::] Building, Hong Kong.

- Union Embroidery Co. 1956 Import/Export, 22 Wyndham Street, Hong Kong.
- Union Insurance Society of Canton Ltd. 1885 Insurance, Union House, 2nd floor, Hong Kong.

- Union Mercantile Co. (Hongkong) Ltd. .. 1947 General Import/Export, 204-5 Edinburgh House, Hong Kong.

- Unison Exporters Ltd. 1963 Import/Export, 304 Hing Wai Bldg., Houg Kong.
- United Chemical Industries Co., Ltd. 1962 Manufacturers, 204-5 Man Yce Building, Hong Kong.
- United Chinese Bank Ltd. 1954 31 Des Voeux Road. C., Hong Kong.

- United Fareast Trading Co. Ltd. 1964
- Import/Export, 727 Li Po Chun Chambers, Hong Kong.
- United Leathers, Ltd. 1958 Importers, 201 Bonham Building, Hong Kong.

10

- United Manufacturing Co. 1964 Import/Export, Manufacturers, New Lucky House, Block N, 4th floor, Kowloon.
- United Overseas Enterprises, Ltd. . . . 1961 Import/Export, Manufacturers' Representatives, 101-3 Yu To Sang Building, Hong Kong.
- United States Lines Co. 1948 Steamship Operators, 616 Union House, Hong Kong.
- United Trading & Shipping Co., Ltd., The 1955 Import/Export, Mauufacturers' Representatives, 705-6, Jardine House, Hong Kong.
- Universal Mercantile Co., Ltd. 1959 Import/Export, 14 Queen's Road, C., 2nd floor, Hong Kong.
- Universal Merchandise Co. 1956 Import/Export, 735 Nathan Road, 7th floor, Kowloon.
- Universal Rattan & Plastic Fty. 1963 Manufacturers, 701 Commercial House, Hong Kong.
- Universal Trading Corporation 1961 Import/Export, 505A Weilington House, Hong Kong.
- Unoco (Hong Kong) Ltd. 1963 General Import/Export, 408-9 Takshing House, Hong Kong.
- Upjohn Company S.A. 1962 Pharmaccutical, Tung Kin Factory Bldg., 7th floor, North Point, Hong Kong.
- UTC Far East Ltd. 1963 Import/Export, 1401-3 Liu Chong Hing Bank Bldg., Hong Kong.

- Vanson Import & Export Co. Ltd. 1963 Import/Export, 801 Great China House, Hong Kong.
- Van Yu Trading Co., Ltd. 1963 Import/Export, 520 Central Building, Hong Kong.
- Vaswani, Kay D., & Co. (HK) Ltd. . . . 1959 Import/Export, Commission Agents, 31F Wyndham Street, 1st floor, Hong Kong.
- Verder & Co. (H.K.) Ltd. 1949 General Import/Export, 102-7 Alexandra House, Hong Kong.

- Vogue Enterprises 1957 Exporters, Manufacturers, 606 Central House, Hong Kong.
- Wah Fong Trading Co. 1961 Import/Export, 18 Ming Lun Street, 1st floor, Tokwawan, Kowloon.

- Wah Keong Rubber Manufactory Ltd. ... 1940 Manufacturers, 4 Anchor Street, Tai Kok Tsui, Kowloon
- Wah Sang Hong Ornaments Mfg. Co. 1964 Exporters, Manufacturers, 21 Chinese Street, 2nd floor, Hong Kong.
- Wai Kee & Co. 1946 Import/Export, l Gilman Street, Hong 'Kong.
- Wai Sing Embroidery & Garment Fty. .. 1963 Manufacturers, 2 Mei King Street, Flat 38, 4th floor, Tokwawan, Kowloon.
- Wallace Harper & Co. Fed. Inc., U.S.A. .. 1962 Ford Distributors, 256 Hennessy Road, Hong Kong.
- Walletn & Co., Ltd. 1933 Shipowners, Brokers, Hongkong Bank Building, Hong Kong.
- Wallem Lambert Brothers, Ltd. 1946 Import/Export, Insurance Brokers, 119 Hongkong Bank Bldg., Hong Kong.
- Wan Cheung Machine Cut Rattan Co. . . . 1963 Import/Export, Manufacturers, 3.9 Shekkipmei Street, Kowloon.
- Wang Kee & Co., Ltd. 1938 Import/Export, Ship Chandlers, Hang Seng Bank Bidg., Grd. floor, Hong Kong.
- Warne, Victor & Co. (Hongkong) Ltd. 1947 Import/Export, Manufacturers' Representatives, 1118 Alexandra House, Hong Kong.
- Watanmal Boolchand Co., Ltd. 1936 Import/Export, Financiers, 18-20 On Lan Street, Hong Kong.

- Watson, A.S. & Co., Ltd. 1915 Acrated Water Manufacturers, Watson Road, North Point, Hong Kong.
- Marina House, Hong Kong.
- Wealth Industries 1965 Exporters, Manufacturers, 235 Man Yee Building, Hong Kong,
- Wearbest Garment Mfg. Co., Ltd. 1959 Manufacturers, 605 Chartered Bank Bldg., Hone Kone.
- Wei Yit Vacuum Flask Manufactory 1955 Manufacturers, Camel House, Palm Street, Taikoktsui, Kowloon.
- Weinrebe & Pennell Ltd. 1963 Import/Export, Factory Representatives, 1103 Yu Tong Sang Bldg., Hong Kong.
- Wellcome Co., Ltd. 1948 Wine and Spirit Merchants, 31 Connaught Road, C., Hong Kong,
- Westinghouse Electric International, S.A. .. 1962 Hong Kong Branch Office of Weisa, Geneva, 224-228 Caroline Mansion, Hong Kong.
- Wheelock Marden & Co., Ltd. 1947 Financiers, Union House, 12th floor, Hong Kong.
- Whiteaway Laidlaw & Co., Ltd. 1946 Department Store, Fung House, 18-20 Connaught Road, Hong Kong.
- Whitney Manufacturing Co. 1963 Import/Export, Manufacturers' Representatives, 207 Great China Bldg., Hong Kong.
- Wicking, Harry & Co., Ltd. 1903 Import/Export, Insurance Agents, Union House, 7th floor, Hong Kong,
- Solicitors and Notaries, 2 Queen's Road, C., Hong Kong,
- Hong Kong.
- Willies, W.R. & Co. 1963 Import/Export, 1506 Liu Chong Hing Bank Bldg., Hong Kong.
- 1st floor, Hong Kong.
- Shamshuipo, Kowloon.
- Winekleria (Far East) Ltd. 1964 Exporters, Jam Fair Bldg., 14th floor, Hong Kong.
- Hong Kong.
- Wing Fung Enamelware & Stamping Co.,
- Street, 5th floor, Kowloon,
- Hong Kong.

Hing Bank Bldg., Hong Kong.

Wing Lee Manufacturing Co. 1962 Exporters, Manufacturers, 512 Regent House, Hong Kong.

Wing Lung Bank, Ltd. 1957 110-2 Queen's Road, C., Hong Kong.

Wing On Co., Ltd. 1948 Import/Export, Department Store, 207-225 Des Voeux Road, C., Hong Kong,

Kong

Wing Sang Yuen Hong Ltd. 1963 Import/Export, 419N Queen's Road, West Lower Basement, Hong Kong.

Wing Shun Co. 1953 Import/Export, Manufacturers' Representatives, 510 Ka Wah Bank Bldg., Hong Kong

Wing Tai & Co. 1960 Exporters, Manufacturers, 123 Wing Lok Street, 1st floor, Hong Kong.

Wing Tai Trading Co. 1963 Import/Export, 14 Des Voeux Road, West, Hong Kong.

Wing Tat Electric Mfg. Co., Ltd. ... 1961 Manufacturers, 4B-C Catchick Street, West Point, Hong Kong.

Wing Wah Enterprises Ltd. 1947 Import/Export, Shipping Agents, 47 Wing Lok Street. 1st floor. Hong Kong.

Winkler & Co. (H.K.) Ltd. 1940 Import/Export, 1713 Union House, Hong Kong.

Winland Trading Co., The 1964 Import/Export, Manufacturers' Representatives, 201 Hennessy Road, Hong Kong.

Hong Kong.

Winner Co. (Hongkong) Ltd. 1959 Manufacturers, 608-10 Hongkong Bank Bldg., Mongkok, Kowloon.

2nd floor, Hong Kong.

Wintergreen's Rattancraft Teakwood Furniture Building, Hong Kong.

Wireless Products Ltd. 1964 Manufacturers, 708 Takshing House, Hong Kong.

Witteawood Trading Co. 1963 Import/Export, 1101 Hing Wai Bldg., Hong Kong.

Wo Fung Trading Co. 1953 Import/Export, 1042 Union House, Hong Kong.

Bldg., Kowloon.

Wong Hau Plastic Works & Trading Co. .. 1959 Manufacturers, 813 6 Li Po Chun Chambers, Hong Kong,

Wong Kwan Sang Trading Co. 1955 Import/Export, 132 Cheungshawan Road, Kowloon.

House, Hong Kong.

Wong, T.M. & Co., Ltd. 1947 Import/Export, 35 Hennessy Road, Hong Kong.

House, Hong Kong,

House, Hong Kong.

Woo Brothers ... Import/Export, 51218 Central Building, 1961 Hong Kong.

Woo Hing Tai Co., Ltd. 1961 Import/Export, Manufacturers' Representatives, 25 Ko Shing Street, Grd. floor, Hong Kong.

House, Hong Kong.

World Button Factory, Ltd., The .. ., 1957 Manufacturers, 3-3A Mongkok Road, Top floor, Mongkok, Kowloon.

World Light Manufactory Ltd., The 1961 Manufacturers, 906 Yu To Sang Bldg., Hong Kong.

World-Mart (Hongkong) Enterprises Ltd. .. 1963 Import/Export, Manufacturers, Chungking Mansions, 3rd floor, Kowloon.

World Trading Corporation 1948 Import/Export, 62 Bonham Strand, East, 1st floor, Hong Kong.

World Wide Corporation 1964 Import/Export, 30 Hollywood Road, 2nd floor, Hong Kong.

Import/Export, Manufacturers, 451-457 Hennessy Road, 5th fl., Hong Kong.

World-Wide (Shipping) Ltd. 1958 Shipping Managers and Agents, 201-6 Windsor House, Hong Kong.

Wu, T.W. & Co. (H.K.) Ltd. Import/Export, Manufacturers, 809-813 Union House, Hong Kong. .. 1962

Ice House Street, Hong Kong.

floor, Taikoktsui, Kowloon.

Hong Kong.

Yau Yue & Co. 1950 Import/Export, 79 Bonham Strand, Fast, Hong Kong.

lst floor, Hong Kong.

> Yee Sing Industrial Co., Ltd. 1958 Manufacturers, 113 How Ming Street, Kun Tong, Kowloon.

> House, Hong Kong,

Yi Chi Trading Co., (H.K.) Ltd. 1951 Import/Export, Manufacturers' Repre-sentatives, 121 Edinburgh House, Hong Kong.

Yick Mee Jewellery Factory 1963 Manufacturers, 53 Shekkipmei Street, 1st floor, Kowloon.

Yien Brothers & Co., Ltd, 1960 Import/Export, 801-2 Bonham Building, Hong Korg.

Hong Kong.

Kowloon.

4th floor, Kowloon,

Yip Hing Trading Co. 1964 Import/Export, 1304 Ka Wah Bank Bldg., Hong Kong.

Bldg., Hong Kong.

Hong Kong.

Young, Alexander (London) Ltd. 1951 General Import/Export, 710 Hongkong Bank Bldg., Mongkok, Kowloon.

Building, Hong Kong.

